

Product datasheet for TP304479L

OriGene Technologies, Inc.

9620 Medical Center Drive, Ste 200 Rockville, MD 20850, US Phone: +1-888-267-4436 https://www.origene.com techsupport@origene.com EU: info-de@origene.com CN: techsupport@origene.cn

RND3 (NM_005168) Human Recombinant Protein

Product data:

Product Type: Recombinant Proteins

Description: Recombinant protein of human Rho family GTPase 3 (RND3), 1 mg

Species: Human
Expression Host: HEK293T

Expression cDNA Clone >RC204479 protein sequence or AA Sequence: Red=Cloning site Green=Tags(s)

MKERRASQKLSSKSIMDPNQNVKCKIVVVGDSQCGKTALLHVFAKDCFPENYVPTVFENYTASFEIDTQR IELSLWDTSGSPYYDNVRPLSYPDSDAVLICFDISRPETLDSVLKKWKGEIQEFCPNTKMLLVGCKSDLR TDVSTLVELSNHRQTPVSYDQGANMAKQIGAATYIECSALQSENSVRDIFHVATLACVNKTNKNVKRNKS

QRATKRISHMPSRPELSAVATDLRKDKAKSCTVM

TRTRPLEQKLISEEDLAANDILDYKDDDDKV

Tag: C-Myc/DDK
Predicted MW: 27.2 kDa

Concentration: >0.05 µg/µL as determined by microplate BCA method

Purity: > 80% as determined by SDS-PAGE and Coomassie blue staining

Buffer: 25 mM Tris-HCl, 100 mM glycine, pH 7.3, 10% glycerol

Bioactivity: Ex vivo tissue treatment (PMID: 27048969)

Preparation: Recombinant protein was captured through anti-DDK affinity column followed by

conventional chromatography steps.

Note: For testing in cell culture applications, please filter before use. Note that you may experience

some loss of protein during the filtration process.

Storage: Store at -80°C.

Stability: Stable for 12 months from the date of receipt of the product under proper storage and

handling conditions. Avoid repeated freeze-thaw cycles.

RefSeq: NP 005159

Locus ID: 390





UniProt ID: P61587

RefSeq Size: 2712 Cytogenetics: 2q23.3 RefSeq ORF: 732

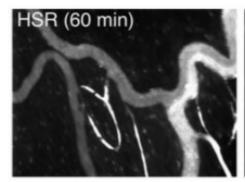
Synonyms: ARHE; memB; Rho8; RhoE

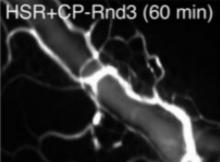
Summary: This gene encodes a protein which is a member of the small GTPase protein superfamily. The

encoded protein binds only GTP but has no GTPase activity, and appears to act as a negative regulator of cytoskeletal organization leading to loss of adhesion. Multiple alternatively spliced variants, encoding the same protein, have been identified. [provided by RefSeq, Dec

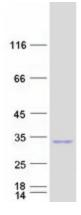
2011]

Product images:





Rnd3 protein delivery ameliorates hemorrhagic shock and resuscitation (HSR)-induced microvascular hyperpermeability. Extravasation of intravenously infused FITC-albumin from the mesenteric microcirculation was assessed by intravital microscopy after rats underwent HSR. The intensity in extravascular spaces adjacent to postcapillary venules increased over time; this increase was prevented with the infusion of Rnd3 (OriGene [TP304479]). Figure cited from J Am Heart Assoc, PMID: 27048969



Coomassie blue staining of purified RND3 protein (Cat# [TP304479]). The protein was produced from HEK293T cells transfected with RND3 cDNA clone (Cat# [RC204479]) using MegaTran 2.0 (Cat# [TT210002]).