

Product datasheet for TP303709

OriGene Technologies, Inc.

9620 Medical Center Drive, Ste 200 Rockville, MD 20850, US Phone: +1-888-267-4436 https://www.origene.com techsupport@origene.com EU: info-de@origene.com CN: techsupport@origene.cn

EWSR1 (NM 005243) Human Recombinant Protein

Product data:

Product Type: Recombinant Proteins

Description: Recombinant protein of human Ewing sarcoma breakpoint region 1 (EWSR1), transcript

variant EWS, 20 µg

Species: Human **Expression Host:** HEK293T

Expression cDNA Clone

>RC203709 protein sequence or AA Sequence: Red=Cloning site Green=Tags(s)

> MASTDYSTYSQAAAQQGYSAYTAQPTQGYAQTTQAYGQQSYGTYGQPTDVSYTQAQTTATYGQTAYATSY GQPPTGYTTPTAPQAYSQPVQGYGTGAYDTTTATVTTTQASYAAQSAYGTQPAYPAYGQQPAATAPTRPQ DGNKPTETSQPQSSTGGYNQPSLGYGQSNYSYPQVPGSYPMQPVTAPPSYPPTSYSSTQPTSYDQSSYSQ QNTYGQPSSYGQQSSYGQQPPTSYPPQTGSYSQAPSQYSQQSSSYGQQSSFRQDHPSSMGVY

ESGGFSGPGENRSMSGPDNRGRGRGGFDRGGMSRGGRGGGRGGMGAGERGGFNKPGGPMDEGPDL

VDPDEDSDNSAIYVQGLNDSVTLDDLADFFKQCGVVKMNKRTGQPMIHIYLDKETGKPKGDATVSYEDPP TAKAAVEWFDGKDFQGSKLKVSLARKKPPMNSMRGGLPPREGRGMPPPLRGGPGGPGGPGGPMGRM

GGRG

GDRGGFPPRGPRGSRGNPSGGGNVQHRAGDWQCPNPGCGNQNFAWRTECNQCKAPKPEGFLPPPFP

DRGRGGPGGMRGGRGGLMDRGGPGGMFRGGRGGDRGGFRGGRGMDRGGFGGGRRGGPGGPPGPL

MEQMGG

RRGGRGGPGKMDKGEHRQERRDRPY

TRTRPLEQKLISEEDLAANDILDYKDDDDKV

C-Myc/DDK Tag:

Predicted MW: 68.3 kDa

Concentration: >0.05 µg/µL as determined by microplate BCA method

> 80% as determined by SDS-PAGE and Coomassie blue staining **Purity:**

Buffer: 25 mM Tris-HCl, 100 mM glycine, pH 7.3, 10% glycerol





EWSR1 (NM_005243) Human Recombinant Protein - TP303709

Bioactivity: Transmission electron microscopy (PMID: <u>26286827</u>)

In vitro kinase assay inhibitor (PMID: 29513652)

Preparation: Recombinant protein was captured through anti-DDK affinity column followed by

conventional chromatography steps.

Note: For testing in cell culture applications, please filter before use. Note that you may experience

some loss of protein during the filtration process.

Storage: Store at -80°C.

Stability: Stable for 12 months from the date of receipt of the product under proper storage and

handling conditions. Avoid repeated freeze-thaw cycles.

RefSeq: NP 005234

 Locus ID:
 2130

 UniProt ID:
 Q01844

 RefSeq Size:
 2679

 Cytogenetics:
 22q12.2

 RefSeq ORF:
 1965

Synonyms: bK984G1.4; EWS; EWS-FLI1

Summary: This gene encodes a multifunctional protein that is involved in various cellular processes,

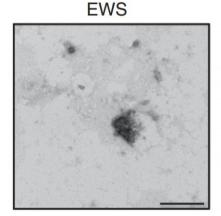
including gene expression, cell signaling, and RNA processing and transport. The protein includes an N-terminal transcriptional activation domain and a C-terminal RNA-binding domain. Chromosomal translocations between this gene and various genes encoding transcription factors result in the production of chimeric proteins that are involved in tumorigenesis. These chimeric proteins usually consist of the N-terminal transcriptional activation domain of this protein fused to the C-terminal DNA-binding domain of the transcription factor protein. Mutations in this gene, specifically a t(11;22)(q24;q12) translocation, are known to cause Ewing sarcoma as well as neuroectodermal and various


other tumors. Alternative splicing of this gene results in multiple transcript variants. Related pseudogenes have been identified on chromosomes 1 and 14. [provided by RefSeq, Jul 2009]

Protein Families: Druggable Genome, Stem cell - Pluripotency, Transcription Factors




Product images:





Full-length recombinant EWS (OriGene TP303709) was incubated at 37 C for 24 hours with or without sub-stoichiometric amounts of purified PAR. Protein aggregates were analyzed by transmission electron microscopy. Figure cited from Nat Commun, PMID: 26286827



Coomassie blue staining of purified EWSR1 protein (Cat# TP303709). The protein was produced from HEK293T cells transfected with EWSR1 cDNA clone (Cat# [RC203709]) using MegaTran 2.0 (Cat# [TT210002]).