

Product datasheet for TP303314L

OriGene Technologies, Inc.

9620 Medical Center Drive, Ste 200 Rockville, MD 20850, US Phone: +1-888-267-4436 https://www.origene.com techsupport@origene.com EU: info-de@origene.com CN: techsupport@origene.cn

hnRNP A1 (HNRNPA1) (NM_002136) Human Recombinant Protein

Product data:

Product Type: Recombinant Proteins

Description: Recombinant protein of human heterogeneous nuclear ribonucleoprotein A1 (HNRNPA1), transcript

variant 1, 1 mg

Species: Human Expression Host: HEK293T

Expression cDNA >RC203314 protein sequence **Clone or AA** Red=Cloning site Green=Tags(s)

Sequence:

MSKSESPKEPEQLRKLFIGGLSFETTDESLRSHFEQWGTLTDCVVMRDPNTKRSRGFGFVTYATVEEVDA AMNARPHKVDGRVVEPKRAVSREDSQRPGAHLTVKKIFVGGIKEDTEEHHLRDYFEQYGKIEVIEIMTDR GSGKKRGFAFVTFDDHDSVDKIVIQKYHTVNGHNCEVRKALSKQEMASASSSQRGRSGSGNFGGGRGGGF GGNDNFGRGGNFSGRGGFGGSRGGGGYGGSGDGYNGFGNDGSNFGGGGSYNDFGNYNNQSSNFGPMKGGN

FGGRSSGPYGGGGQYFAKPRNQGGYGGSSSSSSYGSGRRF

TRTRPLEQKLISEEDLAANDILDYKDDDDKV

Tag: C-Myc/DDK

Predicted MW: 34 kDa

Concentration: >0.05 μg/μL as determined by microplate BCA method

Purity: > 80% as determined by SDS-PAGE and Coomassie blue staining

Buffer: 25 mM Tris-HCl, 100 mM glycine, pH 7.3, 10% glycerol

Bioactivity: Binding assay (PMID: <u>29762696</u>)

Preparation: Recombinant protein was captured through anti-DDK affinity column followed by conventional

chromatography steps.

Note: For testing in cell culture applications, please filter before use. Note that you may experience some

loss of protein during the filtration process.

Storage: Store at -80°C.

Stability: Stable for 12 months from the date of receipt of the product under proper storage and handling

conditions. Avoid repeated freeze-thaw cycles.

RefSeq: NP 002127





hnRNP A1 (HNRNPA1) (NM_002136) Human Recombinant Protein - TP303314L

Locus ID: 3178

UniProt ID: <u>P09651</u>, <u>A0A024RB53</u>

RefSeq Size: 1785

Cytogenetics: 12q13.13

RefSeq ORF: 960

Synonyms: ALS19; ALS20; hnRNP-A1; hnRNP A1; HNRPA1; HNRPA1L3; IBMPFD3; UP 1

Summary: This gene encodes a member of a family of ubiquitously expressed heterogeneous nuclear

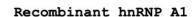
ribonucleoproteins (hnRNPs), which are RNA-binding proteins that associate with pre-mRNAs in the nucleus and influence pre-mRNA processing, as well as other aspects of mRNA metabolism and transport. The protein encoded by this gene is one of the most abundant core proteins of hnRNP complexes and plays a key role in the regulation of alternative splicing. Mutations in this gene have been observed in individuals with amyotrophic lateral sclerosis 20. Multiple alternatively spliced transcript variants have been found. There are numerous pseudogenes of this gene distributed


throughout the genome. [provided by RefSeq, Feb 2016]

Protein Pathways:

Spliceosome


Product images:





HnRNP A1 binds specific RNA oligonucleotide sequences. Five or ten pmol of recombinant hnRNP A1 (OriGene [TP303314]) was incubated with magnetic beads conjugated with various wild-type (WT) and mutant (Mut) RNA oligonucleotides (ISS, ESS1, and ESS2). Bound hnRNP A1 was eluted and detected with an antihnRNP A1 antibody in Western blot. Figure cited from Nucleic Acids Res, PMID: 29762696





Coomassie blue staining of purified HNRNPA1 protein (Cat# [TP303314]). The protein was produced from HEK293T cells transfected with HNRNPA1 cDNA clone (Cat# [RC203314]) using MegaTran 2.0 (Cat# [TT210002]).