

Product datasheet for TA814154M

OriGene Technologies, Inc.

9620 Medical Center Drive, Ste 200 Rockville, MD 20850, US Phone: +1-888-267-4436 https://www.origene.com techsupport@origene.com EU: info-de@origene.com CN: techsupport@origene.cn

TDP43 (TARDBP) Mouse Monoclonal Antibody [Clone ID: OTI1D1]

Product data:

Product Type: Primary Antibodies

Clone Name: OTI1D1
Applications: WB

Recommended Dilution: WB 1:500

Reactivity: Human, Mouse

Host: Mouse Isotype: IgG2b

Clonality: Monoclonal

Immunogen: Human recombinant protein fragment of Human TARDBP (NP_031401) produced in Ecoli.

Formulation: PBS (pH 7.3) containing 1% BSA, 50% glycerol and 0.02% sodium azide.

Concentration: 1 mg/ml

Purification: Purified from mouse ascites fluids or tissue culture supernatant by affinity chromatography

(protein A/G)

Conjugation: Unconjugated

Storage: Shipped at -20°C or with ice packs, Upon delivery store at -20°C. Dilute in PBS(pH7.3) if

necessary. Stable for 12 months from date of receipt. Avoid repeated freeze-thaws.

Stability: Stable for 12 months from date of receipt.

Predicted Protein Size: 44.7 kDa

Gene Name: TAR DNA binding protein

Database Link: NP 031401

Entrez Gene 230908 MouseEntrez Gene 23435 Human

Q13148

Background: The protein encoded by this gene is a transcriptional repressor that binds to chromosomally

integrated TAR DNA and represses HIV-1 transcription. In addition, this protein regulates alternate splicing of the CFTR gene. A similar pseudogene is present on chromosome 20.

[provided by RefSeq, Jul 2008]

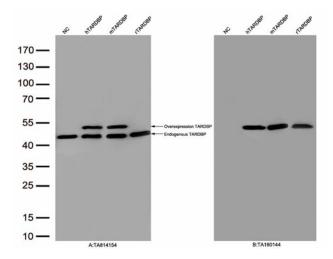
Synonyms: ALS10; TDP-43

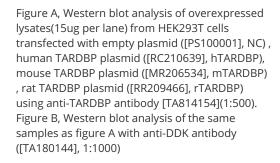


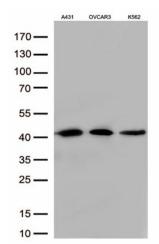


Protein Families: Transcription Factors

Product images:







Western blot analysis of extracts (50ug per lane) from 3 cell lines lysates by using anti-TARDBP monoclonal antibody([TA814154], 1:500).