

### Product datasheet for TA813298M

#### OriGene Technologies, Inc.

9620 Medical Center Drive, Ste 200 Rockville, MD 20850, US Phone: +1-888-267-4436 https://www.origene.com techsupport@origene.com EU: info-de@origene.com CN: techsupport@origene.cn

# Nucleostemin (GNL3) Mouse Monoclonal Antibody [Clone ID: OTI4E1]

### **Product data:**

**Product Type:** Primary Antibodies

Clone Name: OTI4E1
Applications: WB

Recommended Dilution: WB 1:500
Reactivity: Human
Host: Mouse
Isotype: IgG1

Clonality: Monoclonal

**Immunogen:** Full length human recombinant protein of human GNL3 (NP\_055181) produced in E.coli.

**Formulation:** PBS (pH 7.3) containing 1% BSA, 50% glycerol and 0.02% sodium azide.

Concentration: 1 mg/ml

**Purification:** Purified from mouse ascites fluids or tissue culture supernatant by affinity chromatography

(protein A/G)

**Conjugation:** Unconjugated

**Storage:** Store at -20°C as received.

**Stability:** Stable for 12 months from date of receipt.

**Predicted Protein Size:** 61.8 kDa

**Gene Name:** G protein nucleolar 3

Database Link: NP 055181

Entrez Gene 26354 Human

Q9BVP2

**Background:** The protein encoded by this gene may interact with p53 and may be involved in

tumorigenesis. The encoded protein also appears to be important for stem cell proliferation. This protein is found in both the nucleus and nucleolus. Three transcript variants encoding two different isoforms have been found for this gene. [provided by RefSeq, Nov 2010]

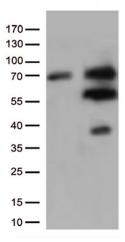
**Synonyms:** C77032; E2IG3; NNP47; NS

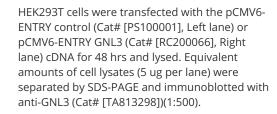
**Protein Families:** ES Cell Differentiation/IPS, Stem cell - Pluripotency

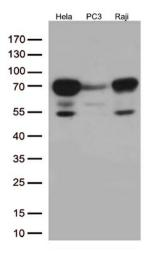




## **Product images:**







Western blot analysis of extracts (35ug) from 3 cell lines lysates by using anti-GNL3 monoclonal antibody (1:500).