

Product datasheet for TA812364M

OriGene Technologies, Inc.

9620 Medical Center Drive, Ste 200 Rockville, MD 20850, US Phone: +1-888-267-4436 https://www.origene.com techsupport@origene.com EU: info-de@origene.com CN: techsupport@origene.cn

CD27 Mouse Monoclonal Antibody [Clone ID: OTI4D11]

Product data:

Product Type: Primary Antibodies

Clone Name: OTI4D11

Applications: WB

Recommended Dilution: WB 1:250~500

Reactivity: Human
Host: Mouse
Isotype: IgG1

Clonality: Monoclonal

Immunogen: Full length human recombinant protein of human CD27 (NP_001233) produced in HEK293T

cell

Formulation: PBS (pH 7.3) containing 1% BSA, 50% glycerol and 0.02% sodium azide.

Concentration: 1 mg/ml

Purification: Purified from mouse ascites fluids or tissue culture supernatant by affinity chromatography

(protein A/G)

Conjugation: Unconjugated

Storage: Store at -20°C as received.

Stability: Stable for 12 months from date of receipt.

Predicted Protein Size: 29.16 kDa

Gene Name: CD27 molecule

Database Link: NP 001233

Entrez Gene 939 Human

P26842

Background: Receptor for CD70/CD27L. May play a role in survival of activated T-cells. May play a role in

apoptosis through association with SIVA1. [UniProtKB/Swiss-Prot Function]

Synonyms: S152; S152. LPFS2; T14; TNFRSF7; Tp55

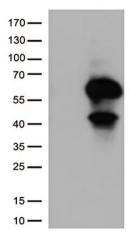
Protein Families: Druggable Genome, Transmembrane

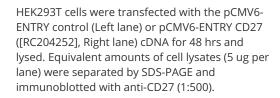
Protein Pathways: Cytokine-cytokine receptor interaction

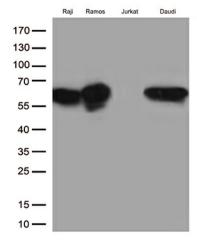




Product images:







Western blot analysis of extracts (35ug) from cell lines and/or tissue lysates by using anti-CD27 monoclonal antibody (1:250).