

Product datasheet for TA811650

OriGene Technologies, Inc.

9620 Medical Center Drive, Ste 200 Rockville, MD 20850, US Phone: +1-888-267-4436 https://www.origene.com techsupport@origene.com EU: info-de@origene.com CN: techsupport@origene.cn

RACGAP1 Mouse Monoclonal Antibody [Clone ID: OTI1C10]

Product data:

Product Type: Primary Antibodies

Clone Name: OTI1C10

Applications: WB

Recommended Dilution: WB 1:500~2000

Reactivity: Human, Monkey, Mouse, Rat

Host: Mouse Isotype: IgG1

Clonality: Monoclonal

Immunogen: Human recombinant protein fragment corresponding to amino acids 123-238 of human

RACGAP1 (NP_001119575) produced in E.coli.

Formulation: PBS (pH 7.3) containing 1% BSA, 50% glycerol and 0.02% sodium azide.

Concentration: 1 mg/ml

Purification: Purified from mouse ascites fluids or tissue culture supernatant by affinity chromatography

(protein A/G)

Conjugation: Unconjugated

Storage: Store at -20°C as received.

Stability: Stable for 12 months from date of receipt.

Gene Name: Rac GTPase activating protein 1

Database Link: NP 001119575

Entrez Gene 26934 MouseEntrez Gene 315298 RatEntrez Gene 711887 MonkeyEntrez Gene

<u>29127 Human</u>

Q9H0H5

Background: This gene encodes a GTPase-activating protein (GAP) that is a compoment of the

centralspindlin complex. This protein binds activated forms of Rho GTPases and stimulates GTP hydrolysis, which results in negative regulation of Rho-mediated signals. This protein plays a regulatory role in cytokinesis, cell growth, and differentiation. Alternatively spliced transcript variants have been found for this gene. There is a pseudogene for this gene on

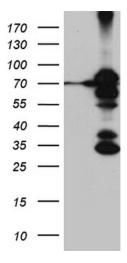
chromosome 12. [provided by RefSeq, Feb 2016]

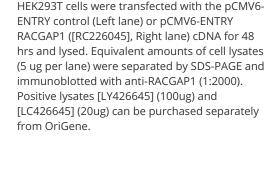


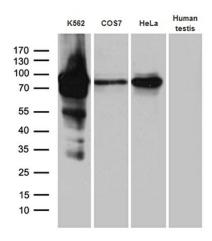
Synonyms: CYK4; HsCYK-4; ID-GAP; MgcRacGAP

Protein Families: Druggable Genome

Product images:







Western blot analysis of extracts (35ug) from 3 different cell lines and human testis tissue lysate by using anti-RACGAP1 monoclonal antibody (1:500).