

Product datasheet for TA810708S

OriGene Technologies, Inc.

9620 Medical Center Drive, Ste 200 Rockville, MD 20850, US Phone: +1-888-267-4436 https://www.origene.com techsupport@origene.com EU: info-de@origene.com CN: techsupport@origene.cn

FOXO1 Mouse Monoclonal Antibody [Clone ID: OTI8F12]

Product data:

Product Type: Primary Antibodies

Clone Name: OTI8F12

Applications: WB

Recommended Dilution: WB 1:2000

Reactivity: Human, Mouse, Rat

Host: Mouse Isotype: IgG1

Clonality: Monoclonal

Immunogen: Human recombinant protein fragment corresponding to amino acids 356-655 of human

FOXO1 (NP_002006) produced in E.coli.

Formulation: PBS (pH 7.3) containing 1% BSA, 50% glycerol and 0.02% sodium azide.

Concentration: 1 mg/ml

Purification: Purified from mouse ascites fluids or tissue culture supernatant by affinity chromatography

(protein A/G)

Conjugation: Unconjugated

Storage: Store at -20°C as received.

Stability: Stable for 12 months from date of receipt.

Predicted Protein Size: 69.5 kDa

Gene Name: forkhead box O1

Database Link: NP 002006

Entrez Gene 56458 MouseEntrez Gene 84482 RatEntrez Gene 2308 Human

Q12778

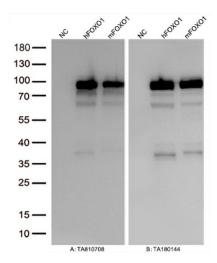
Synonyms: FKH1; FKHR; FOXO1A

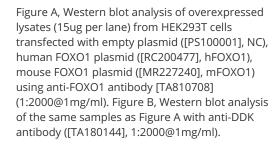
Protein Families: Druggable Genome, Transcription Factors

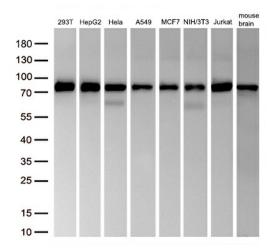
Protein Pathways: Insulin signaling pathway, Pathways in cancer, Prostate cancer



Product images:







Western blot analysis of extracts (50ug per lane) from 7 different cell lines and 1 tissue lysates by using anti-FOXO1 antibody ([TA810708],1:2000@1mg/ml).