

Product datasheet for TA810419S

9620 Medical Center Drive, Ste 200 Rockville, MD 20850, US Phone: +1-888-267-4436 https://www.origene.com techsupport@origene.com EU: info-de@origene.com

CN: techsupport@origene.cn

OriGene Technologies, Inc.

FMO3 Mouse Monoclonal Antibody [Clone ID: OTI1G4]

Product data:

Product Type: Primary Antibodies

Clone Name: OTI1G4

Applications: WB

Recommended Dilution: WB 1:500

Reactivity: Human, Mouse

Host: Mouse Isotype: IgG2b

Clonality: Monoclonal

Immunogen: Human recombinant protein fragment corresponding to amino acids 1-291 of human

FMO3(NP_008825) produced in E.coli.

Formulation: PBS (pH 7.3) containing 1% BSA, 50% glycerol and 0.02% sodium azide.

Concentration: 1 mg/ml

Purification: Purified from mouse ascites fluids or tissue culture supernatant by affinity chromatography

(protein A/G)

Conjugation: Unconjugated

Storage: Store at -20°C as received.

Stability: Stable for 12 months from date of receipt.

Predicted Protein Size: 59.9 kDa

Gene Name: flavin containing monooxygenase 3

Database Link: NP 008825

Entrez Gene 14262 MouseEntrez Gene 2328 Human

P31513

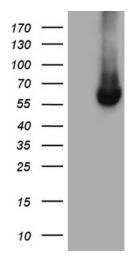
Synonyms: dJ127D3.1; FMOII; TMAU

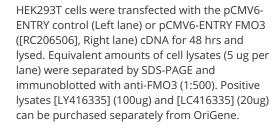
Protein Families: Druggable Genome, Transmembrane
Protein Pathways: Drug metabolism - cytochrome P450

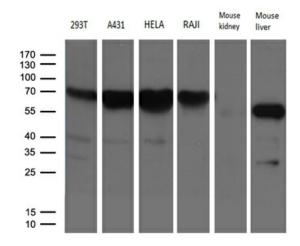




Product images:







Western blot analysis of extracts (35ug) from 4 different cell lines and 2 different tissue lysates by using anti-FMO3 monoclonal antibody (1:500).