

Product datasheet for TA803640BM

OriGene Technologies, Inc.

9620 Medical Center Drive, Ste 200 Rockville, MD 20850, US Phone: +1-888-267-4436 https://www.origene.com techsupport@origene.com EU: info-de@origene.com CN: techsupport@origene.cn

CD71 (TFRC) Mouse Monoclonal Antibody (HRP conjugated) [Clone ID: OTI6H9]

Product data:

Product Type: Primary Antibodies

Clone Name: OTI6H9

Applications: WB

Recommended Dilution: WB 1:500

Reactivity: Human Host: Mouse

Isotype: IgG2b

Clonality: Monoclonal

Immunogen: Full length human recombinant protein of human TFRC (NP_003225) produced in HEK293T

cell

Formulation: PBS (pH 7.3) containing 1% BSA, 50% glycerol.

Concentration: 0.5 mg/ml

Purification: Purified from mouse ascites fluids or tissue culture supernatant by affinity chromatography

(protein A/G)

Conjugation: HRP

Storage: Store at -20°C as received.

Stability: Stable for 12 months from date of receipt.

Predicted Protein Size: 84.7 kDa

Gene Name: transferrin receptor

Database Link: NP 003225

Entrez Gene 7037 Human

P02786

Synonyms: CD71; IMD46; p90; T9; TFR; TFR1; TR; TRFR

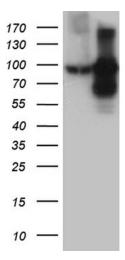
Protein Families: Druggable Genome, ES Cell Differentiation/IPS, Protease, Secreted Protein, Transmembrane

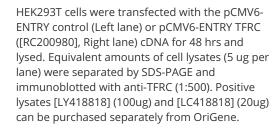
Protein Pathways: Endocytosis, Hematopoietic cell lineage

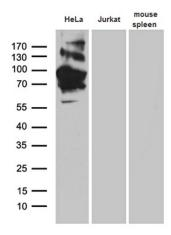




Product images:







Western blot analysis of extracts (35ug) from 2 cell lines and 1 tissue lysate by using anti-TFRC monoclonal antibody (1:500).