

Product datasheet for TA506723M

OriGene Technologies, Inc.

9620 Medical Center Drive, Ste 200 Rockville, MD 20850, US Phone: +1-888-267-4436 https://www.origene.com techsupport@origene.com EU: info-de@origene.com CN: techsupport@origene.cn

MMP13 Mouse Monoclonal Antibody [Clone ID: OTI3G1]

Product data:

Product Type: Primary Antibodies

Clone Name: OTI3G1

Applications: IF, IHC, WB

Recommended Dilution: WB 1:1000, IHC 1:150, IF 1:100

Reactivity: Human, Mouse, Rat

Host: Mouse Isotype: IgG2a

Clonality: Monoclonal

Immunogen: Human recombinant protein fragment corresponding to amino acids 104-471 of human

MMP13(NP_002418) produced in HEK293T cell.

Formulation: PBS (pH 7.3) containing 1% BSA, 50% glycerol and 0.02% sodium azide.

Concentration: 1 mg/ml

Purification: Purified from mouse ascites fluids or tissue culture supernatant by affinity chromatography

(protein A/G)

Conjugation: Unconjugated

Storage: Store at -20°C as received.

Stability: Stable for 12 months from date of receipt.

Predicted Protein Size: 42.2 kDa

Gene Name: matrix metallopeptidase 13

Database Link: NP 002418

Entrez Gene 17386 MouseEntrez Gene 171052 RatEntrez Gene 4322 Human

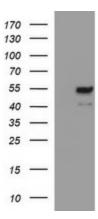
P45452

Synonyms: CLG3; MANDP1; MDST; MMP-13

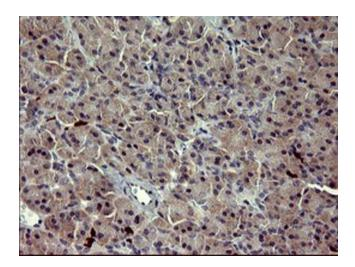
Protein Families: Druggable Genome, Protease



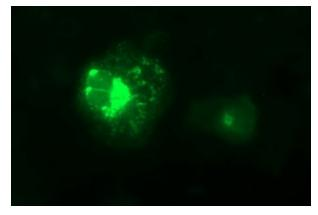
Product images:



HEK293T cells were transfected with the pCMV6-ENTRY control (Left lane) or pCMV6-ENTRY MMP13 ([RC224156], Right lane) cDNA for 48 hrs and lysed. Equivalent amounts of cell lysates (5 ug per lane) were separated by SDS-PAGE and immunoblotted with anti-MMP13. Positive lysates [LY400869] (100ug) and [LC400869] (20ug) can be purchased separately from OriGene.

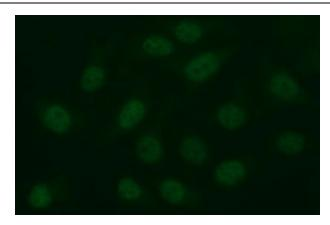


Immunohistochemical staining of paraffinembedded Human pancreas tissue within the normal limits using anti-MMP13 mouse monoclonal antibody. Heat-induced epitope retrieval by EDTA solution buffer pH 8.0 at 120°C for 3 min.



Anti-MMP13 mouse monoclonal antibody ([TA506723]) immunofluorescent staining of COS7 cells transiently transfected by pCMV6-ENTRY MMP13 ([RC224156]).





Immunofluorescent staining of HeLa cells using anti-MMP13 mouse monoclonal antibody ([TA506723]).