

Product datasheet for TA502263S

OriGene Technologies, Inc.

9620 Medical Center Drive, Ste 200 Rockville, MD 20850, US Phone: +1-888-267-4436 https://www.origene.com techsupport@origene.com EU: info-de@origene.com CN: techsupport@origene.cn

DNAJB2 Mouse Monoclonal Antibody [Clone ID: OTI5E5]

Product data:

Product Type: Primary Antibodies

Clone Name: OTI5E5
Applications: FC, WB

Recommended Dilution: WB 1:2000, FLOW 1:100

Reactivity: Human, Mouse, Rat

Host: Mouse Isotype: IgG1

Clonality: Monoclonal

Immunogen: Full length human recombinant protein of human DNAJB2 (NP_001034639) produced in

HEK293T cell.

Formulation: PBS (pH 7.3) containing 1% BSA, 50% glycerol and 0.02% sodium azide.

Concentration: 0.48 mg/ml

Purification: Purified from mouse ascites fluids or tissue culture supernatant by affinity chromatography

(protein A/G)

Conjugation: Unconjugated

Storage: Store at -20°C as received.

Stability: Stable for 12 months from date of receipt.

Predicted Protein Size: 30.4 kDa

Gene Name: DnaJ heat shock protein family (Hsp40) member B2

Database Link: NP 001034639

Entrez Gene 3300 Human

P25686

Background: This gene is almost exclusively expressed in the brain, mainly in the neuronal layers. It

encodes a protein that shows sequence similarity to bacterial DnaJ protein and the yeast homologs. In bacteria, this protein is implicated in protein folding and protein complex dissociation. Alternatively spliced transcript variants encoding different isoforms have been

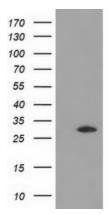
described for this gene. [provided by RefSeq, Jul 2011]

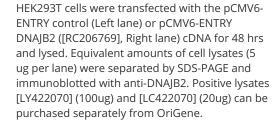


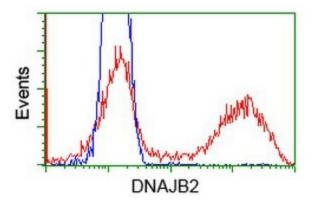


Synonyms: CMT2T; DSMA5; HSJ-1; HSJ1; HSPF3

Product images:







HEK293T cells transfected with either [RC206769] overexpress plasmid (Red) or empty vector control plasmid (Blue) were immunostained by anti-DNAJB2 antibody ([TA502263]), and then analyzed by flow cytometry.