

Product datasheet for TA388877M

OriGene Technologies, Inc.

9620 Medical Center Drive, Ste 200 Rockville, MD 20850, US Phone: +1-888-267-4436 https://www.origene.com techsupport@origene.com EU: info-de@origene.com CN: techsupport@origene.cn

DNAJC4 Rabbit Polyclonal Antibody

Product data:

Product Type: Primary Antibodies

Applications: IF, IHC, WB

Recommended Dilution: Recommended dilution: WB:1:500-1:5000, IHC:1:20-1:200, IF:1:50-1:200

Reactivity: Mouse, Human

Host: Rabbit Isotype: IgG

Clonality: Polyclonal

Immunogen: Recombinant Human DnaJ homolog subfamily C member 4 protein (1-155AA)

Formulation: Preservative: 0.03% Proclin 300

Constituents: 50% Glycerol, 0.01M PBS, pH 7.4

Concentration: lot specific

Purification: >95%, Protein G purified

Conjugation: Unconjugated

Storage: Upon receipt, store at -20°C or -80°C. Avoid repeated freeze.

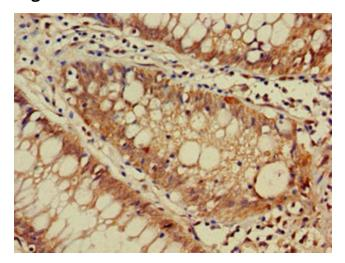
Stability: 1 year from dispatch.

Database Link: Q9NNZ3

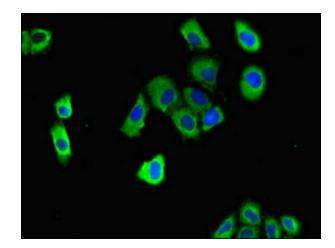
Background: membrane, unfolded protein binding, protein folding, response to unfolded protein



Product images:

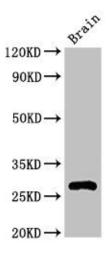


Immunohistochemistry of paraffin-embedded human colon cancer using [TA388877] at dilution of 1:100



Immunofluorescent analysis of A549 cells using [TA388877] at dilution of 1:100 and Alexa Fluor 488-congugated AffiniPure Goat Anti-Rabbit IgG(H+L)





Western Blot

Positive WB detected in: Mouse brain tissue All lanes: DNAJC4 antibody at 3.2µg/ml

Secondary

Goat polyclonal to rabbit IgG at 1/50000 dilution

Predicted band size: 28 kDa Observed band size: 28 kDa