

Product datasheet for TA388570

Product data:

Product Type: Primary Antibodies

RPUSD4 Rabbit Polyclonal Antibody

Applications: IHC, WB

Recommended Dilution: Recommended dilution: WB:1:500-1:2000, IHC:1:20-1:200

Reactivity: Human Rabbit Isotype: IgG

Clonality: Polyclonal

Immunogen: Recombinant Human Mitochondrial RNA pseudouridine synthase RPUSD4 protein (41-240AA)

Formulation: Preservative: 0.03% Proclin 300

Constituents: 50% Glycerol, 0.01M PBS, PH 7.4

Concentration: lot specific

Purification: Antigen Affinity Purified

Conjugation: Unconjugated

Storage: Upon receipt, store at -20°C or -80°C. Avoid repeated freeze.

Stability: 1 year from dispatch.

Database Link: Q96CM3

Background: Catalyzes uridine to pseudouridine isomerization (pseudouridylation) of different

mitochondrial RNA substrates. Acts on position 1397 in 16S mitochondrial ribosomal RNA

(16S mt-rRNA). This modification is required for the assembly of 16S mt-rRNA into a

functional mitochondrial ribosome (PubMed:27974379). Acts on position 39 in mitochondrial

tRNA(Phe) (PubMed:28082677). As a component of a functional protein-RNA module, consisting of RCC1L, NGRN, RPUSD3, RPUSD4, TRUB2, FASTKD2 and 16S mt-rRNA, controls

16S mt-rRNA abundance and is required for intra-mitochondrial translation

(PubMed:27667664).



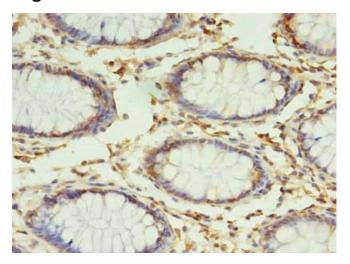
OriGene Technologies, Inc. 9620 Medical Center Drive, Ste 200

CN: techsupport@origene.cn

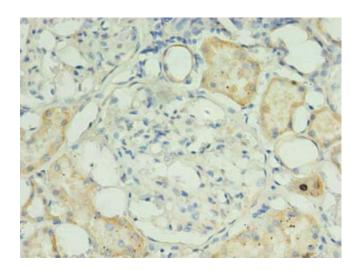
Rockville, MD 20850, US Phone: +1-888-267-4436 https://www.origene.com techsupport@origene.com EU: info-de@origene.com



Product images:

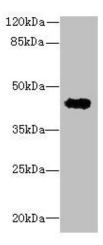


Immunohistochemistry of paraffin-embedded human colon cancer using TA388570 at dilution of 1:100



Immunohistochemistry of paraffin-embedded human kidney tissue using TA388570 at dilution of 1:100





Western blot

All lanes: RPUSD4 antibody at 0.5µg/ml + MCF-7

whole cell lysate Secondary

Goat polyclonal to rabbit IgG at 1/10000 dilution

Predicted band size: 43, 39 kDa Observed band size: 43 kDa