

Product datasheet for TA388460M

MORN5 Rabbit Polyclonal Antibody

Product data:

Product Type: Primary Antibodies

Applications: IHC, WB

Recommended Dilution: Recommended dilution: WB:1:500-1:5000, IHC:1:20-1:200

Reactivity: Mouse, Human

Host: Rabbit Isotype: IgG

Clonality: Polyclonal

Immunogen: Recombinant Human MORN repeat-containing protein 5 protein (1-161AA)

Formulation: Preservative: 0.03% Proclin 300

Constituents: 50% Glycerol, 0.01M PBS, PH 7.4

Concentration: lot specific

Purification: >95%, Protein G purified

Conjugation: Unconjugated

Storage: Upon receipt, store at -20°C or -80°C. Avoid repeated freeze.

Stability: 1 year from dispatch.

Database Link: Q5VZ52

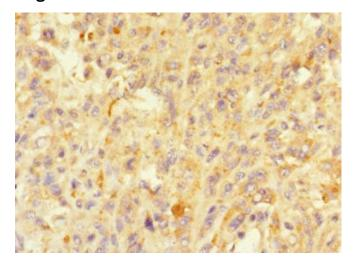
OriGene Technologies, Inc. 9620 Medical Center Drive, Ste 200

CN: techsupport@origene.cn

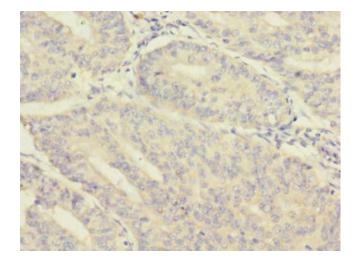
Rockville, MD 20850, US Phone: +1-888-267-4436 https://www.origene.com techsupport@origene.com EU: info-de@origene.com



Product images:

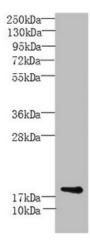


Immunohistochemistry of paraffin-embedded human melanoma using [TA388460] at dilution of 1:100



Immunohistochemistry of paraffin-embedded human endometrial cancer using [TA388460] at dilution of 1:100





Western Blot

All lanes: MORN5 antibody at 4µg/ml + Mouse

brain tissue Secondary

Goat polyclonal to rabbit IgG at 1/10000 dilution

Predicted band size: 19, 21 kDa Observed band size: 19 kDa