

Product datasheet for TA369324S

RNF128 Rabbit Polyclonal Antibody

Product data:

Product Type: Primary Antibodies

Applications: IHC

Recommended Dilution: IHC: 100-300

Positive control: Human colorectal cancer

Predicted cell location: Cytoplasm

Reactivity: Human, Mouse

Host: Rabbit Isotype: IgG

Clonality: Polyclonal

Immunogen: Fusion protein of human RNF128

Formulation: pH7.4 PBS, 0.05% NaN3, 40% Glycerol

Purification: Antigen affinity purification

Conjugation: Unconjugated Storage: Store at -20°C.

Stability: 1 year

Gene Name: ring finger protein 128, E3 ubiquitin protein ligase

Database Link: Entrez Gene 79589 Human

Q8TEB7

Background: The protein encoded by this gene is a type I transmembrane protein that localizes to the

endocytic pathway. This protein contains a RING zinc-finger motif and has been shown to possess E3 ubiquitin ligase activity. Expression of this gene in retrovirally transduced T cell hybridoma significantly inhibits activation-induced IL2 and IL4 cytokine production. Induced expression of this gene was observed in anergic CD4(+) T cells, which suggested a role in the induction of anergic phenotype. Alternatively spliced transcript variants encoding distinct

isoforms have been reported.

Synonyms: FLJ23516; GRAIL



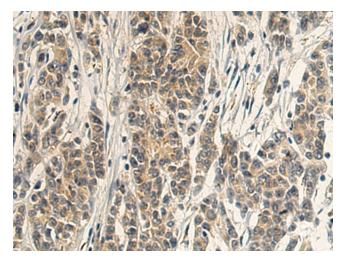
OriGene Technologies, Inc. 9620 Medical Center Drive, Ste 200

CN: techsupport@origene.cn

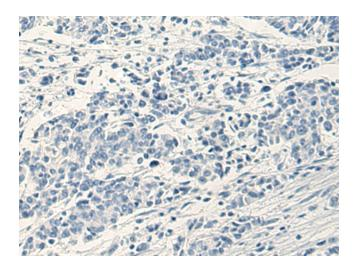
Rockville, MD 20850, US Phone: +1-888-267-4436 https://www.origene.com techsupport@origene.com EU: info-de@origene.com



Product images:

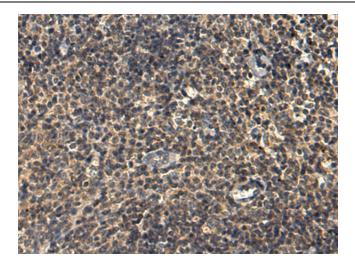


Immunohistochemistry of paraffin-embedded Human colorectal cancer tissue using [TA369324] (RNF128 Antibody) at dilution 1/110 (Original magnification: ×200)

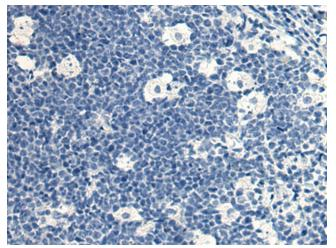


Immunohistochemistry of paraffin-embedded Human colorectal cancer tissue using [TA369324] (RNF128 Antibody) at dilution 1/110, treated with fusion protein. (Original magnification: ×200)





Immunohistochemistry of paraffin-embedded Human tonsil tissue using [TA369324] (RNF128 Antibody) at dilution 1/110 (Original magnification: ×200)



Immunohistochemistry of paraffin-embedded Human tonsil tissue using [TA369324] (RNF128 Antibody) at dilution 1/110, treated with fusion protein. (Original magnification: ×200)