

## **Product datasheet for TA349473S**

## **AP180 (SNAP91) Rabbit Polyclonal Antibody**

## **Product data:**

**Product Type:** Primary Antibodies

Applications: IHC

Recommended Dilution: IHC: 25-100

Positive control: Human gasrtic cancer Predicted cell location: Cytoplasm

Reactivity: Human, Mouse

Host: Rabbit Isotype: IgG

Clonality: Polyclonal

**Immunogen:** Fusion protein of human SNAP91

**Formulation:** pH7.4 PBS, 0.05% NaN3, 40% Glyceroln

**Purification:** Antigen affinity purification

**Conjugation:** Unconjugated

**Storage:** Store at -20°C as received.

Stability: Stable for 12 months from date of receipt.

Gene Name: synaptosome associated protein 91kDa

Database Link: NP 055656

Entrez Gene 9892 Human

060641

**Background:** Clathrin coat assembly protein AP180 is a protein that in humans is encoded by the SNAP91

gene. Adaptins are components of the adapter complexes which link clathrin to receptors in coated vesicles. Clathrin-associated protein complexes are believed to interact with the cytoplasmic tails of membrane proteins, leading to their selection and concentration. Binding

of AP180 to clathrin triskelia induces their assembly into 60-70 nm coats.

Synonyms: AP180; CALM



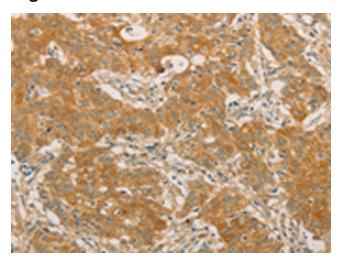
**OriGene Technologies, Inc.** 9620 Medical Center Drive, Ste 200

CN: techsupport@origene.cn

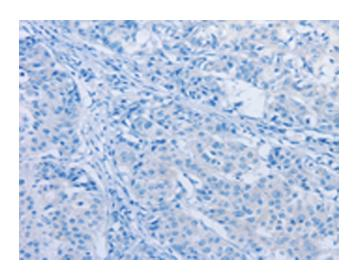
Rockville, MD 20850, US Phone: +1-888-267-4436 https://www.origene.com techsupport@origene.com EU: info-de@origene.com



## **Product images:**

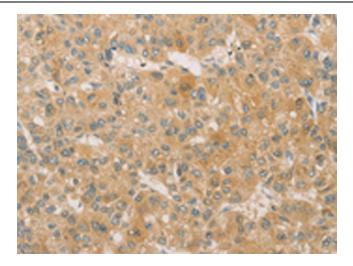


Immunohistochemistry of paraffin-embedded Human gasrtic cancer tissue using [TA349473] (SNAP91 Antibody) at dilution 1/20 (Original magnification: ×200)

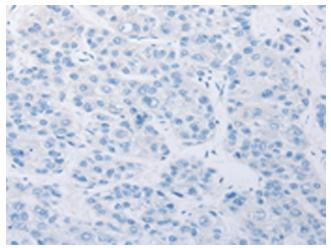


Immunohistochemistry of paraffin-embedded Human gasrtic cancer tissue using [TA349473] (SNAP91 Antibody) at dilution 1/20, treated with fusion protein. (Original magnification: ×200)





Immunohistochemistry of paraffin-embedded Human liver cancer tissue using [TA349473] (SNAP91 Antibody) at dilution 1/20 (Original magnification: ×200)



Immunohistochemistry of paraffin-embedded Human liver cancer tissue using [TA349473] (SNAP91 Antibody) at dilution 1/20, treated with fusion protein. (Original magnification: ×200)