

Product datasheet for TA309037

C6orf97 (CCDC170) Rabbit Polyclonal Antibody

Product data:

OriGene Technologies, Inc.


9620 Medical Center Drive, Ste 200 Rockville, MD 20850, US Phone: +1-888-267-4436 https://www.origene.com techsupport@origene.com EU: info-de@origene.com CN: techsupport@origene.cn

Product Type:	Primary Antibodies
Applications:	IF, IHC, WB
Recommended Dilution:	ICC/IF:1:100-1:1000; IHC:1:100-1:1000; WB:1:500-1:3000
Reactivity:	Human
Host:	Rabbit
lsotype:	IgG
Clonality:	Polyclonal
Immunogen:	Recombinant fragment corresponding to a region within amino acids 442 and 715 of LOC80129 (Uniprot ID#Q8IYT3)
Formulation:	0.1M Tris, 0.1M Glycine, 10% Glycerol (pH7). 0.01% Thimerosal was added as a preservative.
Purification:	Purified by antigen-affinity chromatography.
Conjugation:	Unconjugated
Storage:	Store at -20°C as received.
Stability:	Stable for 12 months from date of receipt.
Predicted Protein Size:	82 kDa
Gene Name:	coiled-coil domain containing 170
Database Link:	<u>NP_079335</u> <u>Entrez Gene 80129 Human</u> <u>Q8IYT3</u>
Synonyms:	bA282P11.1; C6orf97
Protein Families:	Druggable Genome

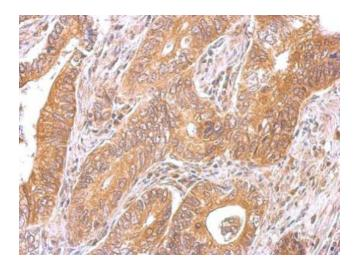


This product is to be used for laboratory only. Not for diagnostic or therapeutic use. ©2022 OriGene Technologies, Inc., 9620 Medical Center Drive, Ste 200, Rockville, MD 20850, US

Product images:

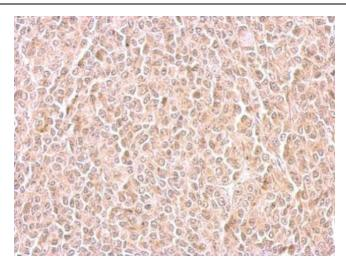


Sample (30 ug of whole cell lysate). A: A549. 7.5% SDS PAGE. TA309037 diluted at 1:1000.

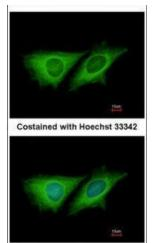


C6orf97 antibody detects C6orf97 protein at cytosol on gastric carcinoma by immunohistochemical analysis. Sample: Paraffinembedded gastric carcinoma. C6orf97 antibody (TA309037) dilution: 1:500.

This product is to be used for laboratory only. Not for diagnostic or therapeutic use. ©2022 OriGene Technologies, Inc., 9620 Medical Center Drive, Ste 200, Rockville, MD 20850, US



C6orf97 antibody detects C6orf97 protein at cytosol on BT483 xenograft by immunohistochemical analysis. Sample: Paraffinembedded BT483 xenograft. C6orf97 antibody (TA309037) dilution: 1:500.



Immunofluorescence analysis of methanol-fixed HeLa, using LOC80129 (TA309037) antibody at 1:200 dilution.

This product is to be used for laboratory only. Not for diagnostic or therapeutic use. ©2022 OriGene Technologies, Inc., 9620 Medical Center Drive, Ste 200, Rockville, MD 20850, US