

Product datasheet for SC315567

SLC39A7 (NM_001077516) Human Untagged Clone

Product data:

Product Type:	Expression Plasmids
Product Name:	SLC39A7 (NM_001077516) Human Untagged Clone
Tag:	Tag Free
Symbol:	SLC39A7
Synonyms:	D6S115E; D6S2244E; H2-KE4; HKE4; KE4; RING5; ZIP7
Mammalian Cell Selection:	Neomycin
Vector:	pCMV6-Entry (PS100001)
E. coli Selection:	Kanamycin (25 ug/mL)

OriGene Technologies, Inc.

9620 Medical Center Drive, Ste 200 Rockville, MD 20850, US Phone: +1-888-267-4436 https://www.origene.com techsupport@origene.com EU: info-de@origene.com CN: techsupport@origene.cn



This product is to be used for laboratory only. Not for diagnostic or therapeutic use. ©2022 OriGene Technologies, Inc., 9620 Medical Center Drive, Ste 200, Rockville, MD 20850, US

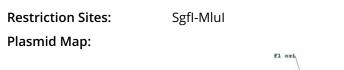
SLC39A7 (NM_001077516) Human Untagged Clone - SC315567

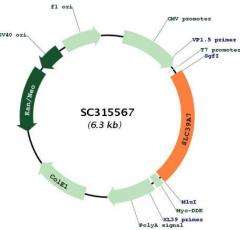
Fully Sequenced ORF: >SC315567 representing NM_001077516. Blue=Insert sequence Red=Cloning site Green=Tag(s)

> GCTCGTTTAGTGAACCGTCAGAATTTTGTAATACGACTCACTATAGGGCGGCCGGGAATTCGTCGACTG GATCCGGTACCGAGGAGATCTGCCGCCGCCGCGATCGCC

> CTGGTGGCTGGACTCGGGGGGTCATGACGACCTGCACGACGACTCTGCAAGAGGACTTCCATGGCCACAGC CACAGGCACTCACATGAAGATTTCCACCATGGCCACAGCCATGCCCATGGCCACAGCACACCACGAG AGCATCTGGCATGGACATACCCACGATCACGACCATGGACATTCACATGAGGATTTACACCATGGCCAT AGCCATGGCTACTCCCATGAGAGCCTCTACCACAGAGGACATGGACATGACCATGAGCATAGCCATGGA GGCTATGGGGAGTCTGGGGCTCCAGGCATCAAGCAGGACCTGGATGCTGTCACTCTCTGGGCTTATGCA CTGGGGGCCACAGTGCTGATCTCAGCAGCTCCATTTTTTGTCCTCTTCCTTATCCCCGTGGAGTCGAAC TCTCCCCGGCATCGCTCTACTTCAGATCTTGCTCAGTTTTGCTTCCGGTGGGCTCCTGGGAGATGCT TTCCTGCACCTCATTCCTCATGCTCTTGAACCTCATTCTCACCACACTCTGGAGCAACCCGGACATGGA CACTCCCACAGTGGCCAGGGCCCCATTCTGTCTGTGGGACTGTGGGTTCTCAGTGGAATTGTTGCCTTT CTTGTCGTGGAGAAATTTGTGAGACATGTGAAAGGAGGACATGGTCACAGTCATGGACATGGACACGCT CACAGTCATACACGTGGAAGTCATGGACATGGAAGACAAGAGCGTTCTACCAAGGAGAAGCAGAGCTCA GAGGAAGAAGAAAAGGAAACAAGAGGGGTTCAGAAGAGGCGAGGAGGAGCACAGTACCCAAAGATGGG CCAGTGAGACCTCAGAACGCTGAAGAAGAAGAAGAGGCTTAGACCTGCGTGTGTCGGGGTACCTGAAT GGACTAGGGATCCTGACCACAATGACTGTCCTGCTACATGAAGTGCCCCACGAGGTCGGAGACTTTGCC ATCTTGGTCCAGTCTGGCTGCAGCAAAAAGCAGGCGATGCGTCTGCAACTACTGACAGCAGTAGGGGGCA CTGGCAGGCACAGCCTGTGCCCTTCTCACTGAAGGAGCAGCAGTGGGCAGTGAAATTGCAGGTGGTGCA GGTCCTGGCTGGGTCCTGCCATTTACTGCAGGTGGCTTTATCTACGTAGCAACAGTGTCTGTGTTGCCC GAGCTGCTGAGGGAGGCATCACCATTGCAATCACTTCTGGAGGTGCTGGGGGCTGCTGGGGGGGAGTTATC **ATGATGGTGCTGATTGCCCACCTTGAGTGA**

> ACGCGTACGCGGCCGCTCGAGCAGAAACTCATCTCAGAAGAGGATCTGGCAGCAAATGATATCCTGGAT TACAAGGATGACGACGATAAGGTTTAAACGGCCGGC





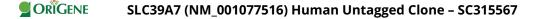
ACCN: Insert Size: NM_001077516 1410 bp

This product is to be used for laboratory only. Not for diagnostic or therapeutic use. ©2022 OriGene Technologies, Inc., 9620 Medical Center Drive, Ste 200, Rockville, MD 20850, US

ORIGENE SLC39A7 (NM_001077516) Human Untagged Clone – SC315567	
OTI Disclaimer:	Due to the inherent nature of this plasmid, standard methods to replicate additional amounts of DNA in E. coli are highly likely to result in mutations and/or rearrangements. Therefore, OriGene does not guarantee the capability to replicate this plasmid DNA. Additional amounts of DNA can be purchased from OriGene with batch-specific, full-sequence verification at a reduced cost. Please contact our customer care team at <u>custsupport@origene.com</u> or by calling 301.340.3188 option 3 for pricing and delivery.
	The molecular sequence of this clone aligns with the gene accession number as a point of reference only. However, individual transcript sequences of the same gene can differ through naturally occurring variations (e.g. polymorphisms), each with its own valid existence. This clone is substantially in agreement with the reference, but a complete review of all prevailing variants is recommended prior to use. <u>More info</u>
OTI Annotation:	This TrueClone is provided through our Custom Cloning Process that includes sub-cloning into OriGene's pCMV6 vector and full sequencing to provide a non-variant match to the expected reference without frameshifts, and is delivered as lyophilized plasmid DNA.
Components:	The ORF clone is ion-exchange column purified and shipped in a 2D barcoded Matrix tube containing 10ug of transfection-ready, dried plasmid DNA (reconstitute with 100 ul of water).
Reconstitution Me	 thod: 1. Centrifuge at 5,000xg for 5min. 2. Carefully open the tube and add 100ul of sterile water to dissolve the DNA. 3. Close the tube and incubate for 10 minutes at room temperature. 4. Briefly vortex the tube and then do a quick spin (less than 5000xg) to concentrate the liquid at the bottom. 5. Store the suspended plasmid at -20°C. The DNA is stable for at least one year from date of shipping when stored at -20°C.
RefSeq:	<u>NM 001077516.1</u>
RefSeq Size:	2172 bp
RefSeq ORF:	1410 bp
Locus ID:	7922
UniProt ID:	<u>Q92504</u>
Cytogenetics:	6p21.32
Protein Families:	Transmembrane
MW:	50.1 kDa

~ \$1/-

This product is to be used for laboratory only. Not for diagnostic or therapeutic use. ©2022 OriGene Technologies, Inc., 9620 Medical Center Drive, Ste 200, Rockville, MD 20850, US



Gene Summary: The protein encoded by this gene transports zinc from the Golgi and endoplasmic reticulum to the cytoplasm. This transport may be important for activation of tyrosine kinases, some of which could be involved in cancer progression. Therefore, modulation of the encoded protein could be useful as a therapeutic agent against cancer. Alternative splicing results in multiple transcript variants. [provided by RefSeq, Jan 2014]

Transcript Variant: This variant (2) differs in the 5' UTR, compared to variant 1. Variants 1 and 2 encode the same protein (isoform 1).

This product is to be used for laboratory only. Not for diagnostic or therapeutic use. <u>©2022 OriGene Techno</u>logies, Inc., 9620 Medical Center Drive, Ste 200, Rockville, MD 20850, US