

Product datasheet for RR216171

Gnas (NM 001159656) Rat Tagged ORF Clone

Product data:

Product Type: Expression Plasmids

Product Name: Gnas (NM_001159656) Rat Tagged ORF Clone

Tag: Myc-DDK

Symbol: Gnas

Synonyms: ALEX; G-alpha-8; Gnas1; Gnpas; Nesp55; SCG6

Vector: pCMV6-Entry (PS100001)

E. coli Selection: Kanamycin (25 ug/mL)

Cell Selection: Neomycin

ORF Nucleotide >RR216171 representing NM_001159656
Sequence: Red=Cloning site Blue=ORF Green=Tags(s)

TTTTGTAATACGACTCACTATAGGGCGGCCGGGAATTCGTCGACTGGATCCGGTACCGAGGAGATCTGCC

GCCGCGATCGCC

ACGCGTACGCGGCCGCTCGAGCAGAAACTCATCTCAGAAGAGGATCTGGCAGCAAATGATATCCTGGATTACAAGGATGACGACGATAAGGTTTAA



OriGene Technologies, Inc. 9620 Medical Center Drive, Ste 200

CN: techsupport@origene.cn

Rockville, MD 20850, US Phone: +1-888-267-4436 https://www.origene.com techsupport@origene.com EU: info-de@origene.com



Protein Sequence: >RR216171 representing NM_001159656

Red=Cloning site Green=Tags(s)

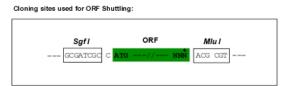
MDRRSRAHQWRRARHNYNDLCPPIGRRAATALLWLSCSIALLRALASSNARAQQRAAQRRSFLNAHHRSA AAAAAAQVLPESSESESDHEHEEAEPELARPECLEYDQDDYETETDSETEPESDIQSETEFETEPETEPE TAPTTEPETEPEDERGPRGATFNQSLTQRLHALKLQSADASPRRAQPTTQEPESASEGEEPQREPLDEDP RDPEESEELREANRQPRRCKTRRPARRRDQSPESPPRKGPIPIRRH

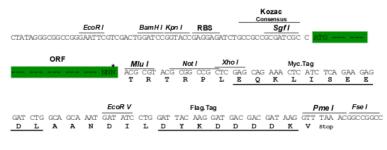
TRTRPLEQKLISEEDLAANDILDYKDDDDKV

Restriction Sites:

Sgfl-Mlul

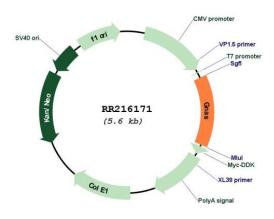
Cloning Scheme:





^{*} The last codon before the Stop codon of the ORF

Plasmid Map:



ACCN: NM_001159656

ORF Size: 768 bp

ORIGENE

OTI Disclaimer: The molecular sequence of this clone aligns with the gene accession number as a point of

> reference only. However, individual transcript sequences of the same gene can differ through naturally occurring variations (e.g. polymorphisms), each with its own valid existence. This clone is substantially in agreement with the reference, but a complete review of all prevailing

variants is recommended prior to use. More info

OTI Annotation: This clone was engineered to express the complete ORF with an expression tag. Expression

varies depending on the nature of the gene.

The ORF clone is ion-exchange column purified and shipped in a 2D barcoded Matrix tube Components:

containing 10ug of transfection-ready, dried plasmid DNA (reconstitute with 100 ul of water).

Reconstitution Method: 1. Centrifuge at 5,000xg for 5min.

2. Carefully open the tube and add 100ul of sterile water to dissolve the DNA.

3. Close the tube and incubate for 10 minutes at room temperature.

4. Briefly vortex the tube and then do a quick spin (less than 5000xg) to concentrate the liquid

at the bottom.

5. Store the suspended plasmid at -20°C. The DNA is stable for at least one year from date of

shipping when stored at -20°C.

RefSeq: NM 001159656.1, NP 001153128.1

RefSeq Size: 1654 bp RefSeq ORF: 771 bp Locus ID: 24896 **UniProt ID:** Q792G6

Cytogenetics: 3q43

MW: 29.2 kDa

Gene Summary: This locus has a highly complex imprinted expression pattern. It gives rise to maternally,

> paternally, and biallelically expressed transcripts that are derived from four alternative promoters and 5' exons. Some transcripts contain a differentially methylated region (DMR) at their 5' exons, and this DMR is commonly found in imprinted genes and correlates with transcript expression. In addition, one of the transcripts contains a second overlapping ORF, which encodes a structurally unrelated protein - Alex. Alternative splicing of downstream exons is also observed, which results in different forms of the stimulatory G-protein alpha subunit, a key element of the classical signal transduction pathway linking receptor-ligand interactions with the activation of adenylyl cyclase and a variety of cellular reponses. Multiple

transcript variants have been found for this gene. [provided by RefSeq, Apr 2009]