

Product datasheet for RR215865

Agrp (NM_033650) Rat Tagged ORF Clone

Product data:

Product Type: Expression Plasmids

Product Name: Agrp (NM_033650) Rat Tagged ORF Clone

Tag: Myc-DDK

Symbol: Agrp

Mammalian Cell Neomycin

Selection:

Vector:pCMV6-Entry (PS100001)E. coli Selection:Kanamycin (25 ug/mL)

ORF Nucleotide >RR215865 representing NM_033650

Sequence: Red=Cloning site Blue=ORF Green=Tags(s)

TTTTGTAATACGACTCACTATAGGGCGGCCGGGAATTCGTCGACTGGATCCGGTACCGAGGAGATCTGCC

GCCGCGATCGCC

ATGCTGACTGCAATGTTGCTGAGCTGTGTCCTGCTGCTGCACTGCCTCCCACATTGGGGGTCCATATGGGCGTGGCACCACTGAAGGGCATCAGAAGGTCTGACCAGGCCCTGTTCCCAGAGTTCTCAGGTCTAAGTCTGAAGAAGACAGCAGCAGAACCGAGCAGAAGATGTTCTGCTGCAGAAGGCAGAAGCTTTGGCAGAGGTGCTAGATCCACCAGAACCGCGAGTCTCGTTCTCCGCGTCGCTGTTAAGGCTGCACGAGTCCTGCTTGCGACAACAGGTACCTTGCTGCGACCACAACAGGTACCTTTGCTACTGCCGCACAACAGGTACCTTTGCTACTGCCGCAAA

GCTAGGTACTGGCACCACGAACCTCTGCAGCCGCCCC

ACGCGTACGCGGCCGCTCGAGCAGAAACTCATCTCAGAAGAGGATCTGGCAGCAAATGATATCCTGGATT

ACAAGGATGACGACGATAAGGTTTAA

Protein Sequence: >RR215865 representing NM_033650

Red=Cloning site Green=Tags(s)

MLTAMLLSCVLLLALPPTLGVHMGVAPLKGIRRSDQALFPEFSGLSLKKTAADRAEDVLLQKAEALAEVL

DPQNRESRSPRRCVRLHESCLGQQVPCCDLCATCYCRFFNTFCYCRKLGTGTTNLCSRP

TRTRPLEQKLISEEDLAANDILDYKDDDDKV

Chromatograms: https://cdn.origene.com/chromatograms/ja3310 e01.zip

Restriction Sites: Sgfl-Mlul



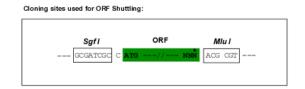
OriGene Technologies, Inc. 9620 Medical Center Drive, Ste 200

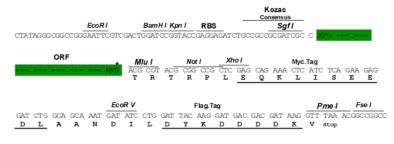
CN: techsupport@origene.cn

Rockville, MD 20850, US Phone: +1-888-267-4436 https://www.origene.com techsupport@origene.com EU: info-de@origene.com



Cloning Scheme:





^{*} The last codon before the Stop codon of the ORF

ACCN: NM_033650

ORF Size: 387 bp

OTI Disclaimer: Due to the inherent nature of this plasmid, standard methods to replicate additional amounts

of DNA in E. coli are highly likely to result in mutations and/or rearrangements. Therefore, OriGene does not guarantee the capability to replicate this plasmid DNA. Additional amounts of DNA can be purchased from OriGene with batch-specific, full-sequence verification at a reduced cost. Please contact our customer care team at customercom or by

calling 301.340.3188 option 3 for pricing and delivery.

The molecular sequence of this clone aligns with the gene accession number as a point of reference only. However, individual transcript sequences of the same gene can differ through naturally occurring variations (e.g. polymorphisms), each with its own valid existence. This clone is substantially in agreement with the reference, but a complete review of all prevailing

variants is recommended prior to use. More info

OTI Annotation: This clone was engineered to express the complete ORF with an expression tag. Expression

varies depending on the nature of the gene.

Components: The ORF clone is ion-exchange column purified and shipped in a 2D barcoded Matrix tube

containing 10ug of transfection-ready, dried plasmid DNA (reconstitute with 100 ul of water).



Reconstitution Method: 1. Centrifus

- 1. Centrifuge at 5,000xg for 5min.
- 2. Carefully open the tube and add 100ul of sterile water to dissolve the DNA.
- 3. Close the tube and incubate for 10 minutes at room temperature.
- 4. Briefly vortex the tube and then do a quick spin (less than 5000xg) to concentrate the liquid at the bottom.

5. Store the suspended plasmid at -20°C. The DNA is stable for at least one year from date of shipping when stored at -20°C.

RefSeq: <u>NM 033650.1</u>, <u>NP 387499.1</u>

 RefSeq Size:
 648 bp

 RefSeq ORF:
 390 bp

 Locus ID:
 25582

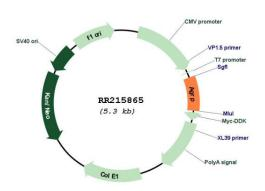
 Cytogenetics:
 19q12

 MW:
 14.2 kDa

Gene Summary: may interact with melanocortin receptors; may play a role in appetite stimulation [RGD, Feb

2006]

Product images:



Circular map for RR215865