

Product datasheet for RR214701

Hspb11 (NM 001131002) Rat Tagged ORF Clone

Product data:

Product Type: Expression Plasmids

Product Name: Hspb11 (NM_001131002) Rat Tagged ORF Clone

Tag: Myc-DDK
Symbol: Hspb11

Synonyms: MGC187878

Mammalian Cell Neomycin

Selection:

Vector:pCMV6-Entry (PS100001)E. coli Selection:Kanamycin (25 ug/mL)

ORF Nucleotide >RR214701 representing NM_001131002 Sequence: Red=Cloning site Blue=ORF Green=Tags(s)

 ${\tt TTTTGTAATACGACTCACTATAGGGCGGCCGGGAATTCGTCGACTGGATCCGGTACCGAGGAGATCTGCC}$

GCCGCGATCGCC

ATGAGGAAGGTGGATCTCTGCTCGAGCACTGAAGGGACAGAAGTGATTCTGGCCACGTCGAGTGATGAAA AGCACCCGCCTGAAAACATCATTGACGGGAATCCAGAAACCTTTTTGGACCACCACAGGCATGTTTCCCCA GGAGTTCATTATTTGTTTCCACAAACACGTAAAGATTGAAAAGCTTGTGATTCAAAGTTACTTGGTGCGG ACTTTGAGGATTGAAAAGACCACATCTAAAGAGCCATTGGATTTTGAGCAGTGGGTTGAAAAAGATTTAG TACACACAGAGGGGCAGCTTCAAAATGAAGAAATTATGGCACGAGATGGCTACGCCACTTTCTTGAGATT CATTATTGTCTCAGCGTTTGATCATTTTGCATCTGTGCACAGCATTTCTGCAGAGGGACTGACAGTCTCA AGTCTTCCT

ACGCGTACGCGGCCGCTCGAGCAGAAACTCATCTCAGAAGAGGATCTGGCAGCAAATGATATCCTGGATTACAAGGATGACGACGATAAGGTTTAA

Protein Sequence: >RR214701 representing NM_001131002

Red=Cloning site Green=Tags(s)

MRKVDLCSSTEGTEVILATSSDEKHPPENIIDGNPETFWTTTGMFPQEFIICFHKHVKIEKLVIQSYLVR TLRIEKTTSKEPLDFEQWVEKDLVHTEGQLQNEEIMARDGYATFLRFIIVSAFDHFASVHSISAEGLTVS

SLP

TRTRPLEQKLISEEDLAANDILDYKDDDDKV

Restriction Sites: Sgfl-Mlul



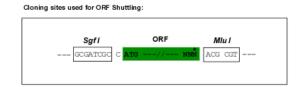
OriGene Technologies, Inc. 9620 Medical Center Drive, Ste 200

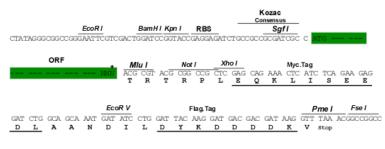
CN: techsupport@origene.cn

Rockville, MD 20850, US Phone: +1-888-267-4436 https://www.origene.com techsupport@origene.com EU: info-de@origene.com



Cloning Scheme:





^{*} The last codon before the Stop codon of the ORF

ACCN: NM_001131002

ORF Size: 429 bp

OTI Disclaimer: The molecular sequence of this clone aligns with the gene accession number as a point of

reference only. However, individual transcript sequences of the same gene can differ through naturally occurring variations (e.g. polymorphisms), each with its own valid existence. This clone is substantially in agreement with the reference, but a complete review of all prevailing

variants is recommended prior to use. More info

OTI Annotation: This clone was engineered to express the complete ORF with an expression tag. Expression

varies depending on the nature of the gene.

Components: The ORF clone is ion-exchange column purified and shipped in a 2D barcoded Matrix tube

containing 10ug of transfection-ready, dried plasmid DNA (reconstitute with 100 ul of water).

Reconstitution Method: 1. Centrifuge at 5,000xg for 5min.

2. Carefully open the tube and add 100ul of sterile water to dissolve the DNA.

3. Close the tube and incubate for 10 minutes at room temperature.

4. Briefly vortex the tube and then do a quick spin (less than 5000xg) to concentrate the liquid

at the bottom.

5. Store the suspended plasmid at -20°C. The DNA is stable for at least one year from date of

shipping when stored at -20°C.

RefSeq: <u>NM 001131002.1</u>, <u>NP 001124474.1</u>

 RefSeq Size:
 735 bp

 RefSeq ORF:
 432 bp

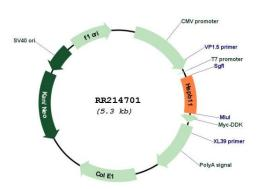
 Locus ID:
 685284

 Cytogenetics:
 5q34



MW: 16.3 kDa

Product images:



Circular map for RR214701