

Product datasheet for RR214203

Apoc3 (NM_012501) Rat Tagged ORF Clone

Product data:

Product Type: Expression Plasmids

Product Name: Apoc3 (NM_012501) Rat Tagged ORF Clone

Tag: Myc-DDK
Symbol: Apoc3

Synonyms: apo-CIII; ApoC-III

Vector:pCMV6-Entry (PS100001)E. coli Selection:Kanamycin (25 ug/mL)

Cell Selection: Neomycin

ORF Nucleotide >RR214203 representing NM_012501

Sequence: Red=Cloning site Blue=ORF Green=Tags(s)

TTTTGTAATACGACTCACTATAGGGCGGCCGGGAATTCGTCGACTGGATCCGGTACCGAGGAGATCTGCC

GCCGCGATCGCC

CAACACCAACTCTTGAGCCG

ACGCGTACGCGGCCGCTCGAGCAGAAACTCATCTCAGAAGAGGATCTGGCAGCAAATGATATCCTGGATT

ACAAGGATGACGACGATAAGGTTTAA

Protein Sequence: >RR214203 representing NM_012501

Red=Cloning site Green=Tags(s)

MQPRMLLIVALVALLASARADEGEGSLLLGSMQGYMEQASKTVQDALSSMQESDIAVVARGWMDNRFKSL

KGYWSKFTDKFTGLWESGPEDQLTTPTLEP

TRTRPLEQKLISEEDLAANDILDYKDDDDKV

Restriction Sites: Sgfl-Mlul



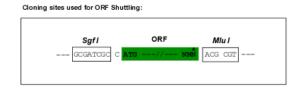
OriGene Technologies, Inc. 9620 Medical Center Drive, Ste 200

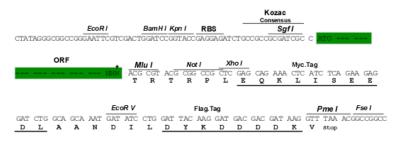
CN: techsupport@origene.cn

Rockville, MD 20850, US Phone: +1-888-267-4436 https://www.origene.com techsupport@origene.com EU: info-de@origene.com



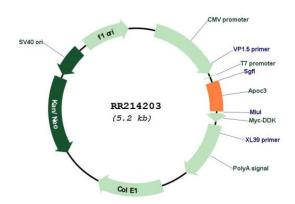
Cloning Scheme:





^{*} The last codon before the Stop codon of the ORF

Plasmid Map:



ACCN: NM_012501

ORF Size: 300 bp

OTI Disclaimer: The molecular sequence of this clone aligns with the gene accession number as a point of

reference only. However, individual transcript sequences of the same gene can differ through naturally occurring variations (e.g. polymorphisms), each with its own valid existence. This clone is substantially in agreement with the reference, but a complete review of all prevailing

variants is recommended prior to use. More info

Apoc3 (NM_012501) Rat Tagged ORF Clone - RR214203

OTI Annotation: This clone was engineered to express the complete ORF with an expression tag. Expression

varies depending on the nature of the gene.

Components: The ORF clone is ion-exchange column purified and shipped in a 2D barcoded Matrix tube

containing 10ug of transfection-ready, dried plasmid DNA (reconstitute with 100 ul of water).

Reconstitution Method: 1. Centrifuge at 5,000xg for 5min.

2. Carefully open the tube and add 100ul of sterile water to dissolve the DNA.

3. Close the tube and incubate for 10 minutes at room temperature.

4. Briefly vortex the tube and then do a quick spin (less than 5000xg) to concentrate the liquid

at the bottom.

5. Store the suspended plasmid at -20°C. The DNA is stable for at least one year from date of

shipping when stored at -20°C.

RefSeq: <u>NM 012501.2</u>, <u>NP 036633.2</u>

RefSeq Size: 536 bp
RefSeq ORF: 303 bp
Locus ID: 24207
Cytogenetics: 8q22
MW: 11 kDa

Gene Summary: very low density lipoprotein (VLDL) that comprises a major component of the lipid transport

system; increased levels induce hypertriglyceridemia [RGD, Feb 2006]