

## **Product datasheet for RR210446**

## Foxo3 (NM\_001106395) Rat Tagged ORF Clone

## **Product data:**

**Product Type:** Expression Plasmids

**Product Name:** Foxo3 (NM\_001106395) Rat Tagged ORF Clone

Tag: Myc-DDK

Symbol: Foxo3

Synonyms: Fkhrl1; Foxo3a

Mammalian Cell Neomycin


Selection:

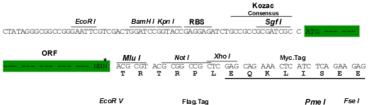
Vector:pCMV6-Entry (PS100001)E. coli Selection:Kanamycin (25 ug/mL)

**Restriction Sites:** Sgfl-Mlul

Cloning Scheme:

Cloning sites used for ORF Shuttling:





GAT CTG GCA GCA AAT GAT ATC CTG GAT TAC AAG GAT GAC GAC GAT AAG GTT TAA ACGGCCGGCC

D L A A N D I L D Y K D D D D K V stop

**ACCN:** NM\_001106395

ORF Size: 2016 bp



**OriGene Technologies, Inc.** 9620 Medical Center Drive, Ste 200

CN: techsupport@origene.cn

Rockville, MD 20850, US Phone: +1-888-267-4436 https://www.origene.com techsupport@origene.com EU: info-de@origene.com

<sup>\*</sup> The last codon before the Stop codon of the ORF



**OTI Disclaimer:** 

Due to the inherent nature of this plasmid, standard methods to replicate additional amounts of DNA in E. coli are highly likely to result in mutations and/or rearrangements. Therefore, OriGene does not guarantee the capability to replicate this plasmid DNA. Additional amounts of DNA can be purchased from OriGene with batch-specific, full-sequence verification at a reduced cost. Please contact our customer care team at <a href="mailto:customport@origene.com">customport@origene.com</a> or by calling 301.340.3188 option 3 for pricing and delivery.

The molecular sequence of this clone aligns with the gene accession number as a point of reference only. However, individual transcript sequences of the same gene can differ through naturally occurring variations (e.g. polymorphisms), each with its own valid existence. This clone is substantially in agreement with the reference, but a complete review of all prevailing variants is recommended prior to use. <u>More info</u>

**OTI Annotation:** 

This clone was engineered to express the complete ORF with an expression tag. Expression varies depending on the nature of the gene.

Components:

The ORF clone is ion-exchange column purified and shipped in a 2D barcoded Matrix tube containing 10ug of transfection-ready, dried plasmid DNA (reconstitute with 100 ul of water).

**Reconstitution Method:** 

- 1. Centrifuge at 5,000xg for 5min.
- 2. Carefully open the tube and add 100ul of sterile water to dissolve the DNA.
- 3. Close the tube and incubate for 10 minutes at room temperature.
- 4. Briefly vortex the tube and then do a quick spin (less than 5000xg) to concentrate the liquid at the bottom.

5. Store the suspended plasmid at -20°C. The DNA is stable for at least one year from date of

shipping when stored at -20°C.

**RefSeq:** <u>NM 001106395.1, NP 001099865.1</u>

 RefSeq Size:
 2885 bp

 RefSeq ORF:
 2019 bp

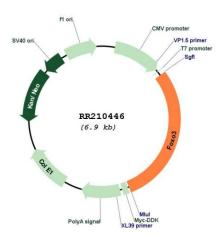
 Locus ID:
 294515

Cytogenetics: 20q12-q13

MW: 71.2 kDa



## **Product images:**



Circular map for RR210446