

## Product datasheet for RR210008L4

# Rockville, MD 20850, US Phone: +1-888-267-4436 https://www.origene.com techsupport@origene.com EU: info-de@origene.com CN: techsupport@origene.cn

**OriGene Technologies, Inc.** 9620 Medical Center Drive, Ste 200

### Hipk4 (NM\_001024776) Rat Tagged Lenti ORF Clone

**Product data:** 

**Product Type:** Expression Plasmids

Product Name: Hipk4 (NM\_001024776) Rat Tagged Lenti ORF Clone

Tag: mGFP Symbol: Hipk4

Mammalian Cell Puromycin

Selection:

Vector:

pLenti-C-mGFP-P2A-Puro (PS100093)

E. coli Selection: Chloramphenicol (34 ug/mL)

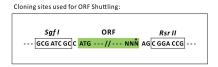
ORF Nucleotide Th

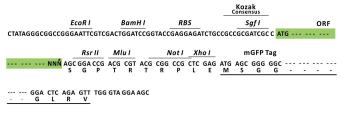
The ORF insert of this clone is exactly the same as(RR210008).

Sequence:

**Restriction Sites:** Sgfl-Rsrll

**Cloning Scheme:** 





<sup>\*</sup> The last codon before the Stop codon of the ORF.

**ACCN:** NM\_001024776

ORF Size: 1848 bp



### Hipk4 (NM\_001024776) Rat Tagged Lenti ORF Clone - RR210008L4

**OTI Disclaimer:** The molecular sequence of this clone aligns with the gene accession number as a point of

reference only. However, individual transcript sequences of the same gene can differ through naturally occurring variations (e.g. polymorphisms), each with its own valid existence. This clone is substantially in agreement with the reference, but a complete review of all prevailing

variants is recommended prior to use. More info

**OTI Annotation:** This clone was engineered to express the complete ORF with an expression tag. Expression

varies depending on the nature of the gene.

**Components:** The ORF clone is ion-exchange column purified and shipped in a 2D barcoded Matrix tube

containing 10ug of transfection-ready, dried plasmid DNA (reconstitute with 100 ul of water).

**Reconstitution Method:** 1. Centrifuge at 5,000xg for 5min.

2. Carefully open the tube and add 100ul of sterile water to dissolve the DNA.

3. Close the tube and incubate for 10 minutes at room temperature.

4. Briefly vortex the tube and then do a quick spin (less than 5000xg) to concentrate the liquid

at the bottom.

5. Store the suspended plasmid at -20°C. The DNA is stable for at least one year from date of

shipping when stored at -20°C.

RefSeq: <u>NM 001024776.1</u>, <u>NP 001019947.1</u>

RefSeq Size: 2424 bp
RefSeq ORF: 1851 bp
Locus ID: 308449
UniProt ID: Q4V793

Cytogenetics: 1q21

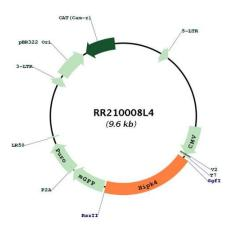
Gene Summary: Protein kinase that phosphorylates TP53, and thus induces TP53 repression of BIRC5

promoter (By similarity). May act as a corepressor of transcription factors (Potential).

[UniProtKB/Swiss-Prot Function]



# **Product images:**



Circular map for RR210008L4