

# **Product datasheet for RR207949**

## Hmgn2 (NM\_001025624) Rat Tagged ORF Clone

### **Product data:**

**Product Type:** Expression Plasmids

Product Name: Hmgn2 (NM\_001025624) Rat Tagged ORF Clone

Tag: Myc-DDK
Symbol: Hmgn2
Synonyms: Hmg17

Vector:pCMV6-Entry (PS100001)E. coli Selection:Kanamycin (25 ug/mL)

Cell Selection: Neomycin

ORF Nucleotide >RR207949 representing NM\_001025624
Sequence: Red=Cloning site Blue=ORF Green=Tags(s)

TTTTGTAATACGACTCACTATAGGGCGGCCGGGAATTCGTCGACTGGATCCGGTACCGAGGAGATCTGCC

GCCGCGATCGCC

ATGCCCAAAAGAAAGGCTGAAGGGGATGCTAAAGGAGACAAAGCCAAGGTGAAGGACGAGCCACAGAGAA GATCTGCAAGGTTGTCTGCTAAACCTGCTCCTCCAAAGCCAGAGCCCAAGCCTAAAAAAGGCCCCTGCAAA GAAGGGAGAGAAGGTACCCAAGGGGAAGAAGGGGAAAGCCGATGCTGGTAAGGATGCGAATAATCCTGCA

GAAAACGGAGATGCCAAAACAGACCAGGCACAGAAAGCGGACGGTGCTGGAGATGCCAAG

**ACGCGT**ACGCGGCCGCTCGAGCAGAAACTCATCTCAGAAGAGGATCTGGCAGCAAATGATATCCTGGATT

ACAAGGATGACGACGATAAGGTTTAA

Protein Sequence: >RR207949 representing NM\_001025624

Red=Cloning site Green=Tags(s)

MPKRKAEGDAKGDKAKVKDEPQRRSARLSAKPAPPKPEPKPKKAPAKKGEKVPKGKKGKADAGKDANNPA

ENGDAKTDQAQKADGAGDAK

TRTRPLEQKLISEEDLAANDILDYKDDDDKV

**Restriction Sites:** Sgfl-Mlul



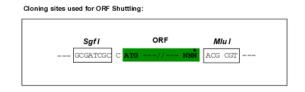
**OriGene Technologies, Inc.** 9620 Medical Center Drive, Ste 200

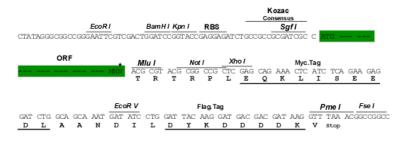
CN: techsupport@origene.cn

Rockville, MD 20850, US Phone: +1-888-267-4436 https://www.origene.com techsupport@origene.com EU: info-de@origene.com



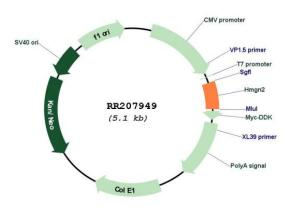
#### **Cloning Scheme:**





<sup>\*</sup> The last codon before the Stop codon of the ORF

### Plasmid Map:



ACCN: NM\_001025624

**ORF Size:** 270 bp

**OTI Disclaimer:** The molecular sequence of this clone aligns with the gene accession number as a point of

> reference only. However, individual transcript sequences of the same gene can differ through naturally occurring variations (e.g. polymorphisms), each with its own valid existence. This clone is substantially in agreement with the reference, but a complete review of all prevailing

variants is recommended prior to use. More info

**OTI Annotation:** This clone was engineered to express the complete ORF with an expression tag. Expression

varies depending on the nature of the gene.

**Components:** The ORF clone is ion-exchange column purified and shipped in a 2D barcoded Matrix tube

containing 10ug of transfection-ready, dried plasmid DNA (reconstitute with 100 ul of water).

**Reconstitution Method:** 1. Centrifuge at 5,000xg for 5min.

2. Carefully open the tube and add 100ul of sterile water to dissolve the DNA.

3. Close the tube and incubate for 10 minutes at room temperature.

4. Briefly vortex the tube and then do a quick spin (less than 5000xg) to concentrate the liquid

at the bottom.

5. Store the suspended plasmid at -20°C. The DNA is stable for at least one year from date of

shipping when stored at -20°C.

RefSeq: <u>NM 001025624.2</u>, <u>NP 001020795.1</u>

 RefSeq Size:
 1253 bp

 RefSeq ORF:
 273 bp

 Locus ID:
 114637

 Cytogenetics:
 5q36

 MW:
 9.4 kDa

**Gene Summary:** member of a family of non-histone chromosomal proteins [RGD, Feb 2006]