

Product datasheet for RR207852

Acsl1 (NM_012820) Rat Tagged ORF Clone

Product data:

Product Type: Expression Plasmids

Product Name: Acsl1 (NM_012820) Rat Tagged ORF Clone

Tag: Myc-DDK

Symbol: Acsl1

Synonyms: Acas; ACS; COAA; Facl2

Mammalian Cell Neomycin

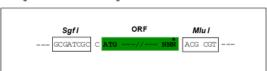
Selection:

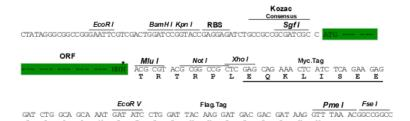
Vector:pCMV6-Entry (PS100001)E. coli Selection:Kanamycin (25 ug/mL)

Restriction Sites: Sgfl-Mlul

Cloning Scheme:

Cloning sites used for ORF Shuttling:





^{*} The last codon before the Stop codon of the ORF

ACCN: NM_012820

ORF Size: 2097 bp



OriGene Technologies, Inc. 9620 Medical Center Drive, Ste 200

CN: techsupport@origene.cn

Rockville, MD 20850, US Phone: +1-888-267-4436 https://www.origene.com techsupport@origene.com EU: info-de@origene.com



OTI Disclaimer:

Due to the inherent nature of this plasmid, standard methods to replicate additional amounts of DNA in E. coli are highly likely to result in mutations and/or rearrangements. Therefore, OriGene does not guarantee the capability to replicate this plasmid DNA. Additional amounts of DNA can be purchased from OriGene with batch-specific, full-sequence verification at a reduced cost. Please contact our customer care team at custsupport@origene.com or by calling 301.340.3188 option 3 for pricing and delivery.

The molecular sequence of this clone aligns with the gene accession number as a point of reference only. However, individual transcript sequences of the same gene can differ through naturally occurring variations (e.g. polymorphisms), each with its own valid existence. This clone is substantially in agreement with the reference, but a complete review of all prevailing variants is recommended prior to use. <u>More info</u>

OTI Annotation:

This clone was engineered to express the complete ORF with an expression tag. Expression varies depending on the nature of the gene.

Components:

The ORF clone is ion-exchange column purified and shipped in a 2D barcoded Matrix tube containing 10ug of transfection-ready, dried plasmid DNA (reconstitute with 100 ul of water).

Reconstitution Method:

- 1. Centrifuge at 5,000xg for 5min.
- 2. Carefully open the tube and add 100ul of sterile water to dissolve the DNA.
- 3. Close the tube and incubate for 10 minutes at room temperature.
- 4. Briefly vortex the tube and then do a quick spin (less than 5000xg) to concentrate the liquid

at the bottom.

5. Store the suspended plasmid at -20°C. The DNA is stable for at least one year from date of

shipping when stored at -20°C.

RefSeq: NM 012820.1, NP 036952.1

 RefSeq Size:
 3657 bp

 RefSeq ORF:
 2100 bp

 Locus ID:
 25288

 UniProt ID:
 P18163

 Cytogenetics:
 16q11

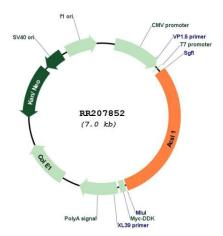
MW: 78.2 kDa

Gene Summary: catalyzes the ligation of long chain fatty acids with coenzyme A to produce long chain acyl-

CoAs; plays a role in lipid biosynthesis and fatty acid metabolism [RGD, Feb 2006]



Product images:



Circular map for RR207852