

## **Product datasheet for RR207431**

## Fgf1 (NM 012846) Rat Tagged ORF Clone

## **Product data:**

**Product Type:** Expression Plasmids

**Product Name:** Fgf1 (NM\_012846) Rat Tagged ORF Clone

Tag: Myc-DDK

Symbol: Fgf1

**Synonyms:** FGF-1; HBGF-1; HBGF1

Mammalian Cell Neomycin

Selection:

Vector:pCMV6-Entry (PS100001)E. coli Selection:Kanamycin (25 ug/mL)

ORF Nucleotide >RR207431 representing NM\_012846

Sequence: Red=Cloning site Blue=ORF Green=Tags(s)

TTTTGTAATACGACTCACTATAGGGCGGCCGGGAATTCGTCGACTGGATCCGGTACCGAGGAGATCTGCC

GCCGCGATCGCC

ATGGCCGAAGGGGAGATCACAACCTTTGCAGCCCTGACCGAGAGGTTCAATCTGCCTCTAGGGAACTACA
AAAAACCCAAACTGCTCTACTGCAGCAACGGGGGCCACTTCTTGAGGATTCTTCCCGATGGCACCGTGGA
TGGGACCAGGGACAGGACCAGCACATTCAGCTGCAGCTCAGTGCGGAAAGCGCGGGCGAAGTGTAT
ATAAAGGGTACAGAGACTGGCCAGTACTTGGCCATGGACACCGAAGGGCTTTTATACGGCTCGCAGACAC
CAAATGAAGAATGCCTATTCCTGGAAAGGCTAGAAGAAAACCATTATAACACTTACACATCCAAGAAGCA
CGCGGAGAAAGACTGGTTTGTGGGCCTCAAGAAGAACGGGAGTTGTAAGCGCGGTCCTCGGACTCACTAC
GGCCAGAAAGCCATCTTGTTTCTCCCCCTCCCGGTATCTTCTGAC

**ACGCGT**ACGCGGCCGCTCGAGCAGAAACTCATCTCAGAAGAGGATCTGGCAGCAAATGATATCCTGGATT

ACAAGGATGACGACGATAAGGTTTAA

Protein Sequence: >RR207431 representing NM\_012846

Red=Cloning site Green=Tags(s)

MAEGEITTFAALTERFNLPLGNYKKPKLLYCSNGGHFLRILPDGTVDGTRDRSDQHIQLQLSAESAGEVY IKGTETGQYLAMDTEGLLYGSQTPNEECLFLERLEENHYNTYTSKKHAEKNWFVGLKKNGSCKRGPRTHY

GQKAILFLPLPVSSD

TRTRPLEQKLISEEDLAANDILDYKDDDDKV

**Chromatograms:** https://cdn.origene.com/chromatograms/ja2034 e11.zip



**OriGene Technologies, Inc.** 9620 Medical Center Drive, Ste 200

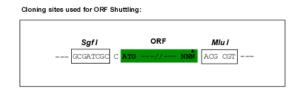
CN: techsupport@origene.cn

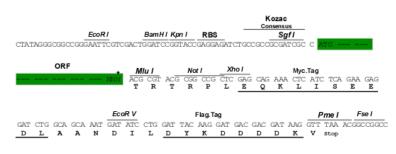
Rockville, MD 20850, US Phone: +1-888-267-4436 https://www.origene.com techsupport@origene.com EU: info-de@origene.com



**Restriction Sites:** Sgfl-Mlul

**Cloning Scheme:** 





<sup>\*</sup> The last codon before the Stop codon of the ORF

**ACCN:** NM\_012846

ORF Size: 465 bp

OTI Disclaimer: Due to the inherent nature of this plasmid, standard methods to replicate additional amounts

of DNA in E. coli are highly likely to result in mutations and/or rearrangements. Therefore, OriGene does not guarantee the capability to replicate this plasmid DNA. Additional amounts of DNA can be purchased from OriGene with batch-specific, full-sequence verification at a reduced cost. Please contact our customer care team at <a href="mailto:customercom">customercom</a> or by

calling 301.340.3188 option 3 for pricing and delivery.

The molecular sequence of this clone aligns with the gene accession number as a point of reference only. However, individual transcript sequences of the same gene can differ through naturally occurring variations (e.g. polymorphisms), each with its own valid existence. This clone is substantially in agreement with the reference, but a complete review of all prevailing

variants is recommended prior to use. More info

**OTI Annotation:** This clone was engineered to express the complete ORF with an expression tag. Expression

varies depending on the nature of the gene.

**Components:** The ORF clone is ion-exchange column purified and shipped in a 2D barcoded Matrix tube

containing 10ug of transfection-ready, dried plasmid DNA (reconstitute with 100 ul of water).



**Reconstitution Method:** 

- 1. Centrifuge at 5,000xg for 5min.
- 2. Carefully open the tube and add 100ul of sterile water to dissolve the DNA.
- 3. Close the tube and incubate for 10 minutes at room temperature.
- 4. Briefly vortex the tube and then do a quick spin (less than 5000xg) to concentrate the liquid at the bottom.

5. Store the suspended plasmid at -20°C. The DNA is stable for at least one year from date of shipping when stored at -20°C.

RefSeq: <u>NM 012846.1</u>, <u>NP 036978.1</u>

 RefSeq Size:
 1216 bp

 RefSeq ORF:
 468 bp

 Locus ID:
 25317

 UniProt ID:
 P61149

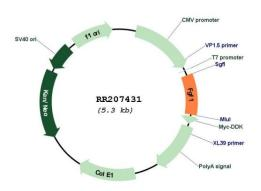
 Cytogenetics:
 18p11

 MW:
 17.9 kDa

**Gene Summary:** may play a role in neurite outgrowth; may regulate cell differentiation in the nervous system;

may act in synergy with fibronectin to enhance neuronal cell adhesion [RGD, Feb 2006]

## **Product images:**



Circular map for RR207431