

Product datasheet for RR206967L4

Nell1 (NM_031069) Rat Tagged Lenti ORF Clone

Product data:

Product Type: Expression Plasmids

Product Name: Nell1 (NM 031069) Rat Tagged Lenti ORF Clone

Tag: Symbol: Nell1

Mammalian Cell Puromycin

Selection:

Vector:

pLenti-C-mGFP-P2A-Puro (PS100093)

E. coli Selection: Chloramphenicol (34 ug/mL)

ORF Nucleotide

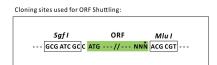
Sequence:

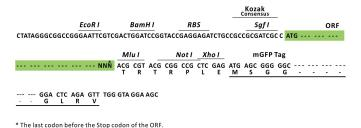
ACCN:

The ORF insert of this clone is exactly the same as(RR206967).

Restriction Sites: Sgfl-Mlul

Cloning Scheme:





NM_031069

ORF Size: 2430 bp



OriGene Technologies, Inc. 9620 Medical Center Drive, Ste 200

CN: techsupport@origene.cn

Rockville, MD 20850, US Phone: +1-888-267-4436 https://www.origene.com techsupport@origene.com EU: info-de@origene.com

ORIGENE

OTI Disclaimer: The molecular sequence of this clone aligns with the gene accession number as a point of

> reference only. However, individual transcript sequences of the same gene can differ through naturally occurring variations (e.g. polymorphisms), each with its own valid existence. This clone is substantially in agreement with the reference, but a complete review of all prevailing

variants is recommended prior to use. More info

OTI Annotation: This clone was engineered to express the complete ORF with an expression tag. Expression

varies depending on the nature of the gene.

Components: The ORF clone is ion-exchange column purified and shipped in a 2D barcoded Matrix tube

containing 10ug of transfection-ready, dried plasmid DNA (reconstitute with 100 ul of water).

Reconstitution Method: 1. Centrifuge at 5,000xg for 5min.

2. Carefully open the tube and add 100ul of sterile water to dissolve the DNA.

3. Close the tube and incubate for 10 minutes at room temperature.

4. Briefly vortex the tube and then do a quick spin (less than 5000xg) to concentrate the liquid

at the bottom.

5. Store the suspended plasmid at -20°C. The DNA is stable for at least one year from date of

shipping when stored at -20°C.

NM 031069.1, NP 112331.1 RefSeq:

RefSeq Size: 2915 bp RefSeq ORF: 2433 bp Locus ID: 81733 UniProt ID: Q62919

Cytogenetics: 1q22

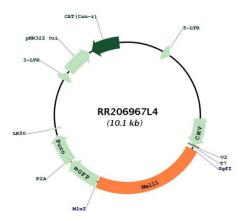
Gene Summary: interacts with and phosphorylated by protein kinase C betal (PKCbetal) and is involved in

modulation of osteoblast differentiation; overexpression of human homolog is associated

with craniosynostosis [RGD, Feb 2006]



Product images:



Circular map for RR206967L4