

# **Product datasheet for RR204394**

## Wfdc9 (NM 001008868) Rat Tagged ORF Clone

**Product data:** 

**Product Type:** Expression Plasmids

**Product Name:** Wfdc9 (NM\_001008868) Rat Tagged ORF Clone

Tag: Myc-DDK
Symbol: Wfdc9

Vector:pCMV6-Entry (PS100001)E. coli Selection:Kanamycin (25 ug/mL)

Cell Selection: Neomycin

ORF Nucleotide >RR204394 representing NM\_001008868
Sequence: Red=Cloning site Blue=ORF Green=Tags(s)

TTTTGTAATACGACTCACTATAGGGCGGCCGGGAATTCGTCGACTGGATCCGGTACCGAGGAGATCTGCC

GCCGCGATCGCC

ATGAAGTTCTGGATCCTCCTCCTCACTGTATCCGCCCATGGGATTGTGGTGTTTCTGCATGTGTTTTGGAAGCCTCAAGGAGAAGCCTGAAGAGATCGAGCAGTGCTGGGTACAGCCACCGGCAAGGTTCTGTGGGAGGAGGTGCACGAAGGTGCAGAAAATGTGTGAGTCCGAACTACACGTGCTGCTGGACGTACTGCGGAAACATCTGC

**TTGAACAACGAG** 

**ACGCGT**ACGCGGCCGCTCGAGCAGAAACTCATCTCAGAAGAGGATCTGGCAGCAAATGATATCCTGGATT

ACAAGGATGACGACGATAAGGTTTAA

Protein Sequence: >RR204394 representing NM\_001008868

Red=Cloning site Green=Tags(s)

MKFWILLLTVSAHGIVVFLHVFGSLKEKPEEIEQCWVQPPARFCGRRCTKVQKCVSPNYTCCWTYCGNIC

LNNE

TRTRPLEQKLISEEDLAANDILDYKDDDDKV

**Restriction Sites:** Sgfl-Mlul



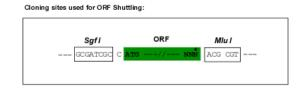
**OriGene Technologies, Inc.** 9620 Medical Center Drive, Ste 200

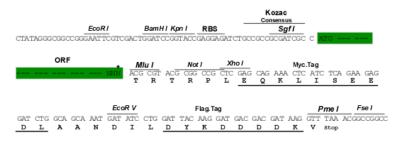
CN: techsupport@origene.cn

Rockville, MD 20850, US Phone: +1-888-267-4436 https://www.origene.com techsupport@origene.com EU: info-de@origene.com



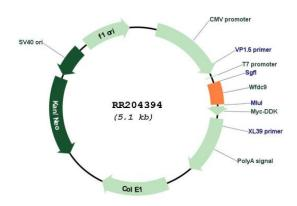
## **Cloning Scheme:**





<sup>\*</sup> The last codon before the Stop codon of the ORF

### Plasmid Map:



**ACCN:** NM\_001008868

ORF Size: 222 bp

#### Wfdc9 (NM\_001008868) Rat Tagged ORF Clone - RR204394

**OTI Disclaimer:** The molecular sequence of this clone aligns with the gene accession number as a point of

reference only. However, individual transcript sequences of the same gene can differ through naturally occurring variations (e.g. polymorphisms), each with its own valid existence. This clone is substantially in agreement with the reference, but a complete review of all prevailing

variants is recommended prior to use. More info

**OTI Annotation:** This clone was engineered to express the complete ORF with an expression tag. Expression

varies depending on the nature of the gene.

**Components:** The ORF clone is ion-exchange column purified and shipped in a 2D barcoded Matrix tube

containing 10ug of transfection-ready, dried plasmid DNA (reconstitute with 100 ul of water).

**Reconstitution Method:** 1. Centrifuge at 5,000xg for 5min.

2. Carefully open the tube and add 100ul of sterile water to dissolve the DNA.

3. Close the tube and incubate for 10 minutes at room temperature.

4. Briefly vortex the tube and then do a quick spin (less than 5000xg) to concentrate the liquid

at the bottom.

5. Store the suspended plasmid at -20°C. The DNA is stable for at least one year from date of

shipping when stored at -20°C.

RefSeq: <u>NM 001008868.1</u>, <u>NP 001008868.1</u>

3q42

 RefSeq Size:
 225 bp

 RefSeq ORF:
 225 bp

 Locus ID:
 408228

UniProt ID: Q6IE41

Cytogenetics:

MW: 8.6 kDa