

Product datasheet for RR203515

Dffa (NM_053679) Rat Tagged ORF Clone

Product data:

Product Type: Expression Plasmids

Product Name: Dffa (NM_053679) Rat Tagged ORF Clone

Tag: Myc-DDK

Symbol: Dffa

Synonyms: ICAD-S

Mammalian Cell Neomycin

Selection:


Vector: pCMV6-Entry (PS100001)


E. coli Selection: Kanamycin (25 ug/mL)

Restriction Sites: Sgfl-Mlul

Cloning Scheme:

Cloning sites used for ORF Shuttling:





		ECUR V					Flag. Lag									Pmei		rser
GAT	CTG	GCA	GCA	AAT	GAT	ATC	CTG	GAT	TAC	AAG	GAT	GAC	GAC	GAT	AAG	GTT	TAA	ACGGCCGGCC
_ D	L	A	A	N	D	I	L	D	Y	ĸ	D	D	D	D	K	v	Stop	

^{*} The last codon before the Stop codon of the ORF

ACCN: NM_053679

ORF Size: 795 bp



OriGene Technologies, Inc. 9620 Medical Center Drive, Ste 200

CN: techsupport@origene.cn

Rockville, MD 20850, US Phone: +1-888-267-4436 https://www.origene.com techsupport@origene.com EU: info-de@origene.com



OTI Disclaimer:

Due to the inherent nature of this plasmid, standard methods to replicate additional amounts of DNA in E. coli are highly likely to result in mutations and/or rearrangements. Therefore, OriGene does not guarantee the capability to replicate this plasmid DNA. Additional amounts of DNA can be purchased from OriGene with batch-specific, full-sequence verification at a reduced cost. Please contact our customer care team at custsupport@origene.com or by calling 301.340.3188 option 3 for pricing and delivery.

The molecular sequence of this clone aligns with the gene accession number as a point of reference only. However, individual transcript sequences of the same gene can differ through naturally occurring variations (e.g. polymorphisms), each with its own valid existence. This clone is substantially in agreement with the reference, but a complete review of all prevailing variants is recommended prior to use. <u>More info</u>

OTI Annotation: This clone was engineered to express the complete ORF with an expression tag. Expression

varies depending on the nature of the gene.

Components: The ORF clone is ion-exchange column purified and shipped in a 2D barcoded Matrix tube

containing 10ug of transfection-ready, dried plasmid DNA (reconstitute with 100 ul of water).

Reconstitution Method: 1. Centrifuge at 5,000xg for 5min.

2. Carefully open the tube and add 100ul of sterile water to dissolve the DNA.

3. Close the tube and incubate for 10 minutes at room temperature.

4. Briefly vortex the tube and then do a quick spin (less than 5000xg) to concentrate the liquid

at the bottom.

5. Store the suspended plasmid at -20°C. The DNA is stable for at least one year from date of

shipping when stored at -20°C.

RefSeq: <u>NM 053679.2</u>, <u>NP 446131.2</u>

RefSeq Size:3437 bpRefSeq ORF:798 bpLocus ID:114214Cytogenetics:5q36

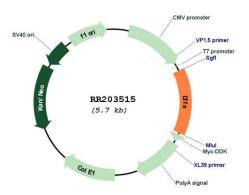
MW: 28.8 kDa

Gene Summary: inhibitor of DFF40/CAD and caspase-dependent apoptotic DNA fragmentation [RGD, Feb

2006]



Product images:



Circular map for RR203515