

Product datasheet for RR202354

Map3k7cl (NM 001013979) Rat Tagged ORF Clone

Product data:

Product Type: Expression Plasmids

Product Name: Map3k7cl (NM_001013979) Rat Tagged ORF Clone

Tag: Myc-DDK
Symbol: Map3k7cl

Vector: pCMV6-Entry (PS100001)

E. coli Selection: Kanamycin (25 ug/mL)

Cell Selection: Neomycin

ORF Nucleotide >RR202354 representing NM_001013979
Sequence: Red=Cloning site Blue=ORF Green=Tags(s)

TTTTGTAATACGACTCACTATAGGGCGGCCGGGAATTCGTCGACTGGATCCGGTACCGAGGAGATCTGCC

GCCGCGATCGCC

ACGCGTACGCGGCCGCTCGAGCAGAAACTCATCTCAGAAGAGGATCTGGCAGCAAATGATATCCTGGATT

ACAAGGATGACGACGATAAGGTTTAA

Protein Sequence: >RR202354 representing NM_001013979

Red=Cloning site Green=Tags(s)

MISTARVPADKPVRIAFSLNDAPDDTPSEEATPLVFPELEQQLQPLPPCHDSAESMQVFKQHCQIAEEYH EVKKEIALLEERKKELIAKLDQAEKEKLDAAQLVREFEALTEENRTLKMAQSQCVEQLEKLRIQYQKRQG

55

TRTRPLEQKLISEEDLAANDILDYKDDDDKV

Restriction Sites: Sgfl-Mlul



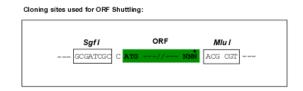
OriGene Technologies, Inc. 9620 Medical Center Drive, Ste 200

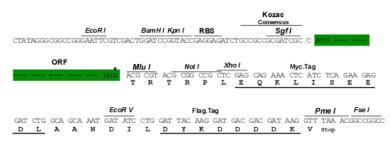
CN: techsupport@origene.cn

Rockville, MD 20850, US Phone: +1-888-267-4436 https://www.origene.com techsupport@origene.com EU: info-de@origene.com



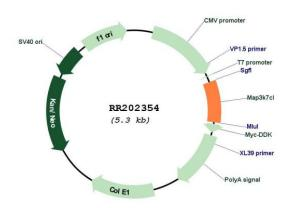
Cloning Scheme:





^{*} The last codon before the Stop codon of the ORF

Plasmid Map:



ACCN: NM_001013979

ORF Size: 426 bp

OTI Disclaimer: The molecular sequence of this clone aligns with the gene accession number as a point of

reference only. However, individual transcript sequences of the same gene can differ through naturally occurring variations (e.g. polymorphisms), each with its own valid existence. This clone is substantially in agreement with the reference, but a complete review of all prevailing

variants is recommended prior to use. More info



MW:

Map3k7cl (NM_001013979) Rat Tagged ORF Clone - RR202354

OTI Annotation: This clone was engineered to express the complete ORF with an expression tag. Expression

varies depending on the nature of the gene.

The ORF clone is ion-exchange column purified and shipped in a 2D barcoded Matrix tube Components:

containing 10ug of transfection-ready, dried plasmid DNA (reconstitute with 100 ul of water).

Reconstitution Method: 1. Centrifuge at 5,000xg for 5min.

2. Carefully open the tube and add 100ul of sterile water to dissolve the DNA.

3. Close the tube and incubate for 10 minutes at room temperature.

4. Briefly vortex the tube and then do a quick spin (less than 5000xg) to concentrate the liquid

at the bottom.

5. Store the suspended plasmid at -20°C. The DNA is stable for at least one year from date of

shipping when stored at -20°C.

RefSeq: NM 001013979.1, NP 001014001.1

16.3 kDa

RefSeq Size: 1681 bp 429 bp 304131 Cytogenetics: 11q11

RefSeq ORF: Locus ID: