

Product datasheet for RR202197

Agtr2 (NM_012494) Rat Tagged ORF Clone

Product data:

Product Type: Expression Plasmids

Product Name: Agtr2 (NM_012494) Rat Tagged ORF Clone

Tag: Myc-DDK

Symbol: Agtr2

Synonyms: AT2-R; AT2R; AT₂R

Mammalian Cell

Selection:


Neomycin

Vector: pCMV6-Entry (PS100001)

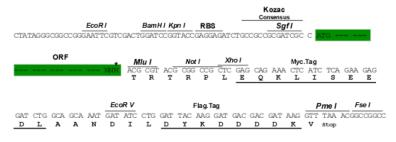
E. coli Selection: Kanamycin (25 ug/mL)

Restriction Sites: Sgfl-Mlul

Cloning Scheme:







^{*} The last codon before the Stop codon of the ORF

ACCN: NM_012494

ORF Size: 1089 bp



OriGene Technologies, Inc. 9620 Medical Center Drive, Ste 200

CN: techsupport@origene.cn

Rockville, MD 20850, US Phone: +1-888-267-4436 https://www.origene.com techsupport@origene.com EU: info-de@origene.com



OTI Disclaimer: The molecular sequence of this clone aligns with the gene accession number as a point of

reference only. However, individual transcript sequences of the same gene can differ through naturally occurring variations (e.g. polymorphisms), each with its own valid existence. This clone is substantially in agreement with the reference, but a complete review of all prevailing

variants is recommended prior to use. More info

OTI Annotation: This clone was engineered to express the complete ORF with an expression tag. Expression

varies depending on the nature of the gene.

Components: The ORF clone is ion-exchange column purified and shipped in a 2D barcoded Matrix tube

containing 10ug of transfection-ready, dried plasmid DNA (reconstitute with 100 ul of water).

Reconstitution Method: 1. Centrifuge at 5,000xg for 5min.

2. Carefully open the tube and add 100ul of sterile water to dissolve the DNA.

3. Close the tube and incubate for 10 minutes at room temperature.

4. Briefly vortex the tube and then do a quick spin (less than 5000xg) to concentrate the liquid

at the bottom.

5. Store the suspended plasmid at -20°C. The DNA is stable for at least one year from date of

shipping when stored at -20°C.

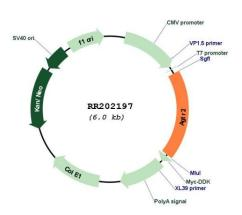
RefSeq Size: 1092 bp
RefSeq ORF: 1092 bp
Locus ID: 24182
UniProt ID: P35351
Cytogenetics: Xq34

MW: 41.3 kDa

Gene Summary: receptor for angiotensin II; vasodilator that regulates many actions in vascular smooth

muscle cells and during development [RGD, Feb 2006]

Product images:



Circular map for RR202197