

Product datasheet for RR201146L3

Rdh10 (NM_181478) Rat Tagged Lenti ORF Clone

Product data:

Product Type: Expression Plasmids

Product Name: Rdh10 (NM_181478) Rat Tagged Lenti ORF Clone

Tag: Myc-DDK
Symbol: Rdh10

Mammalian Cell Puromycin

Selection:

Vector: pLenti-C-Myc-DDK-P2A-Puro (PS100092)

E. coli Selection: Chloramphenicol (34 ug/mL)

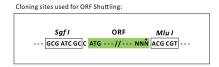
ORF Nucleotide The ORF in

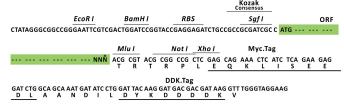
Sequence:

The ORF insert of this clone is exactly the same as(RR201146).

Restriction Sites: Sgfl-Mlul

Cloning Scheme:





^{*} The last codon before the Stop codon of the ORF.

ACCN: NM_181478 **ORF Size:** 1023 bp



OriGene Technologies, Inc. 9620 Medical Center Drive, Ste 200

CN: techsupport@origene.cn

Rockville, MD 20850, US Phone: +1-888-267-4436 https://www.origene.com techsupport@origene.com EU: info-de@origene.com



OTI Disclaimer: The molecular sequence of this clone aligns with the gene accession number as a point of

reference only. However, individual transcript sequences of the same gene can differ through naturally occurring variations (e.g. polymorphisms), each with its own valid existence. This clone is substantially in agreement with the reference, but a complete review of all prevailing

variants is recommended prior to use. More info

OTI Annotation: This clone was engineered to express the complete ORF with an expression tag. Expression

varies depending on the nature of the gene.

Components: The ORF clone is ion-exchange column purified and shipped in a 2D barcoded Matrix tube

containing 10ug of transfection-ready, dried plasmid DNA (reconstitute with 100 ul of water).

Reconstitution Method: 1. Centrifuge at 5,000xg for 5min.

2. Carefully open the tube and add 100ul of sterile water to dissolve the DNA.

3. Close the tube and incubate for 10 minutes at room temperature.

4. Briefly vortex the tube and then do a quick spin (less than 5000xg) to concentrate the liquid

at the bottom.

5. Store the suspended plasmid at -20°C. The DNA is stable for at least one year from date of

shipping when stored at -20°C.

RefSeq: <u>NM 181478.2</u>, <u>NP 852143.1</u>

 RefSeq Size:
 1061 bp

 RefSeq ORF:
 1026 bp

 Locus ID:
 353252

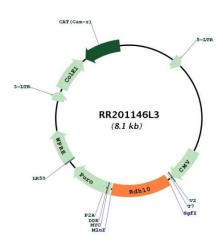
 UniProt ID:
 Q80ZF7

Cytogenetics: 5q11

Gene Summary: human homolog oxidizes all-trans retinol to all-trans retinal using NADP as its prefered

cofactor; involved in the photic visual cycle [RGD, Feb 2006]

Product images:



Circular map for RR201146L3