

Product datasheet for RR200600L3

9620 Medical Center Drive, Ste 200 Rockville, MD 20850, US Phone: +1-888-267-4436 https://www.origene.com techsupport@origene.com EU: info-de@origene.com

CN: techsupport@origene.cn

OriGene Technologies, Inc.

Hist1h1b (NM_001109417) Rat Tagged Lenti ORF Clone

Product data:

Product Type: Expression Plasmids

Product Name: Hist1h1b (NM_001109417) Rat Tagged Lenti ORF Clone

Tag: Myc-DDK

Symbol: Hist1h1b

Mammalian Cell Puromycin

Selection:

Vector: pLenti-C-Myc-DDK-P2A-Puro (PS100092)

E. coli Selection: Chloramphenicol (34 ug/mL)

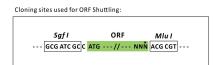
ORF Nucleotide

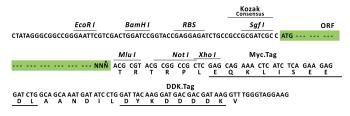
The ORF insert of this clone is exactly the same as(RR200600).

Sequence:

Restriction Sites: Sgfl-Mlul

Cloning Scheme:





^{*} The last codon before the Stop codon of the ORF.

ACCN: NM 001109417

ORF Size: 666 bp



Hist1h1b (NM_001109417) Rat Tagged Lenti ORF Clone - RR200600L3

OTI Disclaimer: The molecular sequence of this clone aligns with the gene accession number as a point of

reference only. However, individual transcript sequences of the same gene can differ through naturally occurring variations (e.g. polymorphisms), each with its own valid existence. This clone is substantially in agreement with the reference, but a complete review of all prevailing

variants is recommended prior to use. More info

OTI Annotation: This clone was engineered to express the complete ORF with an expression tag. Expression

varies depending on the nature of the gene.

Components: The ORF clone is ion-exchange column purified and shipped in a 2D barcoded Matrix tube

containing 10ug of transfection-ready, dried plasmid DNA (reconstitute with 100 ul of water).

Reconstitution Method: 1. Centrifuge at 5,000xg for 5min.

2. Carefully open the tube and add 100ul of sterile water to dissolve the DNA.

3. Close the tube and incubate for 10 minutes at room temperature.

4. Briefly vortex the tube and then do a quick spin (less than 5000xg) to concentrate the liquid

at the bottom.

5. Store the suspended plasmid at -20°C. The DNA is stable for at least one year from date of

shipping when stored at -20°C.

RefSeq: <u>NM 001109417.1</u>, <u>NP 001102887.1</u>

17p11

 RefSeq Size:
 669 bp

 RefSeq ORF:
 669 bp

 Locus ID:
 680522

 UniProt ID:
 D3ZBN0

Cytogenetics:

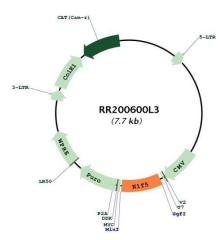
Gene Summary: Histone H1 protein binds to linker DNA between nucleosomes forming the macromolecular

structure known as the chromatin fiber. Histones H1 are necessary for the condensation of nucleosome chains into higher-order structured fibers. Acts also as a regulator of individual gene transcription through chromatin remodeling, nucleosome spacing and DNA methylation

(By similarity).[UniProtKB/Swiss-Prot Function]



Product images:



Circular map for RR200600L3