

Product datasheet for RG233695

IL3RA (NM_001267713) Human Tagged ORF Clone

Product data:

Product Type: Expression Plasmids

Product Name: IL3RA (NM_001267713) Human Tagged ORF Clone

Tag: TurboGFP

Symbol: IL3RA

Synonyms: CD123; hlL-3Ra; lL3R; lL3RAY; lL3RX; lL3RY

Mammalian Cell Neomycin

Selection:


Vector: pCMV6-AC-GFP (PS100010)

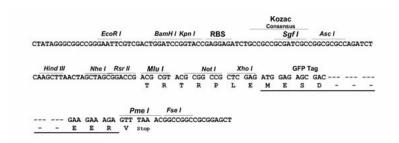
E. coli Selection: Ampicillin (100 ug/mL)

Restriction Sites: Sgfl-Mlul

Cloning Scheme:

Cloning sites used for ORF Shuttling:





ACCN: NM_001267713

ORF Size: 900 bp



OriGene Technologies, Inc. 9620 Medical Center Drive, Ste 200

CN: techsupport@origene.cn

Rockville, MD 20850, US Phone: +1-888-267-4436 https://www.origene.com techsupport@origene.com EU: info-de@origene.com

IL3RA (NM_001267713) Human Tagged ORF Clone - RG233695

OTI Disclaimer: The molecular sequence of this clone aligns with the gene accession number as a point of

reference only. However, individual transcript sequences of the same gene can differ through naturally occurring variations (e.g. polymorphisms), each with its own valid existence. This clone is substantially in agreement with the reference, but a complete review of all prevailing

variants is recommended prior to use. More info

OTI Annotation: This clone was engineered to express the complete ORF with an expression tag. Expression

varies depending on the nature of the gene.

Components: The ORF clone is ion-exchange column purified and shipped in a 2D barcoded Matrix tube

containing 10ug of transfection-ready, dried plasmid DNA (reconstitute with 100 ul of water).

Reconstitution Method: 1. Centrifuge at 5,000xg for 5min.

2. Carefully open the tube and add 100ul of sterile water to dissolve the DNA.

3. Close the tube and incubate for 10 minutes at room temperature.

4. Briefly vortex the tube and then do a quick spin (less than 5000xg) to concentrate the liquid

at the bottom.

5. Store the suspended plasmid at -20°C. The DNA is stable for at least one year from date of

shipping when stored at -20°C.

Note: Plasmids are not sterile. For experiments where strict sterility is required, filtration with

0.22um filter is required.

RefSeq: <u>NM 001267713.1</u>, <u>NP 001254642.1</u>

RefSeq Size: 1479 bp
RefSeq ORF: 903 bp
Locus ID: 3563
UniProt ID: P26951

Cytogenetics: X;Y

Protein Families: Transmembrane

Protein Pathways: Apoptosis, Cytokine-cytokine receptor interaction, Hematopoietic cell lineage, Jak-STAT

signaling pathway

Gene Summary: The protein encoded by this gene is an interleukin 3 specific subunit of a heterodimeric

cytokine receptor. The receptor is comprised of a ligand specific alpha subunit and a signal transducing beta subunit shared by the receptors for interleukin 3 (IL3), colony stimulating factor 2 (CSF2/GM-CSF), and interleukin 5 (IL5). The binding of this protein to IL3 depends on the beta subunit. The beta subunit is activated by the ligand binding, and is required for the biological activities of IL3. This gene and the gene encoding the colony stimulating factor 2

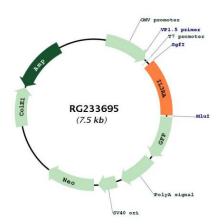
receptor alpha chain (CSF2RA) form a cytokine receptor gene cluster in a X-Y

pseudoautosomal region on chromosomes X or Y. Alternatively spliced transcript variants

encoding distinct isoforms have been found. [provided by RefSeq, Jun 2012]



Product images:



Circular map for RG233695