

Product datasheet for RG233324

9620 Medical Center Drive, Ste 200 Rockville, MD 20850, US Phone: +1-888-267-4436 https://www.origene.com techsupport@origene.com EU: info-de@origene.com

CN: techsupport@origene.cn

OriGene Technologies, Inc.

Epigen (EPGN) (NM_001270989) Human Tagged ORF Clone

Product data:

Product Type: Expression Plasmids

Product Name: Epigen (EPGN) (NM_001270989) Human Tagged ORF Clone

Tag: TurboGFP

Symbol: Epigen

Synonyms: ALGV3072; EPG; PRO9904

Mammalian Cell Neomycin

Selection:

Vector:

pCMV6-AC-GFP (PS100010)

E. coli Selection: Ampicillin (100 ug/mL)

ORF Nucleotide >RG233324 representing NM_001270989
Sequence: Red=Cloning site Blue=ORF Green=Tags(s)

TTTTGTAATACGACTCACTATAGGGCGGCCGGGAATTCGTCGACTGGATCCGGTACCGAGGAGATCTGCC

GCCGCGATCGCC

 ${\tt AAATCGCCTTACAATGTCTGTTCTGGAGAAAGACGACCACTG}$

ACGCGTACGCGGCCGCTCGAG - GFP Tag - GTTTAA

Protein Sequence: >RG233324 representing NM_001270989

Red=Cloning site Green=Tags(s)

MALGVPISVYLLFNAMTALTEEAAVTVTPPITAQQGNWTVNKTEADNIEGPIALKFSHLCLEDHNSYCIN GACAFHHELEKAICRCFTGYTGERCEHLTLTSYAVDSYEKYIAIGIGVGLLLSGFLVIFYCYIRKRCLKL

KSPYNVCSGERRPL

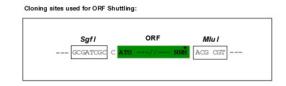
TRTRPLE - GFP Tag - V

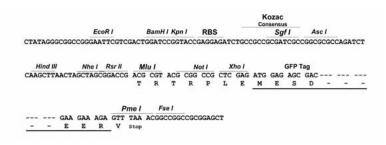
Restriction Sites: Sgfl-Mlul





Cloning Scheme:





ACCN: NM_001270989

ORF Size: 462 bp

OTI Disclaimer: The molecular sequence of this clone aligns with the gene accession number as a point of

reference only. However, individual transcript sequences of the same gene can differ through naturally occurring variations (e.g. polymorphisms), each with its own valid existence. This clone is substantially in agreement with the reference, but a complete review of all prevailing

variants is recommended prior to use. More info

OTI Annotation: This clone was engineered to express the complete ORF with an expression tag. Expression

varies depending on the nature of the gene.

Components: The ORF clone is ion-exchange column purified and shipped in a 2D barcoded Matrix tube

containing 10ug of transfection-ready, dried plasmid DNA (reconstitute with 100 ul of water).

Reconstitution Method: 1. Centrifuge at 5,000xg for 5min.

2. Carefully open the tube and add 100ul of sterile water to dissolve the DNA.

3. Close the tube and incubate for 10 minutes at room temperature.

4. Briefly vortex the tube and then do a quick spin (less than 5000xg) to concentrate the liquid

at the bottom.

5. Store the suspended plasmid at -20°C. The DNA is stable for at least one year from date of

shipping when stored at -20°C.

RefSeg: NM 001270989.2

 RefSeq Size:
 2695 bp

 RefSeq ORF:
 465 bp

 Locus ID:
 255324

 UniProt ID:
 Q6UW88



Cytogenetics: 4q13.3

Protein Families: Transmembrane

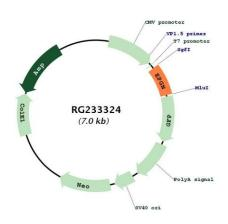
Gene Summary: The protein encoded by this gene is a member of the epidermal growth factor family.

Members of this family are ligands for the epidermal growth factor receptor and play a role in cell survival, proliferation and migration. This protein has been reported to have high

mitogenic activity but low affinity for its receptor. Expression of this transcript and protein have been reported in cancer specimens of the breast, bladder, and prostate. Alternative

splicing results in multiple transcript variants. [provided by RefSeq, Aug 2012]

Product images:



Circular map for RG233324