

Product datasheet for RG233319

OriGene Technologies, Inc.

9620 Medical Center Drive, Ste 200 Rockville, MD 20850, US Phone: +1-888-267-4436 https://www.origene.com techsupport@origene.com EU: info-de@origene.com CN: techsupport@origene.cn

HSD11B1L (NM_001267869) Human Tagged ORF Clone

Product data:

Product Type: Expression Plasmids

Product Name: HSD11B1L (NM_001267869) Human Tagged ORF Clone

Tag: TurboGFP Symbol: HSD11B1L

Synonyms: 11-beta-HSD3; 11-DH3; HSD1L; HSD3; SCDR10; SCDR10B; SDR26C2

Mammalian Cell

Selection:

Neomycin

Vector: pCMV6-AC-GFP (PS100010)

E. coli Selection: Ampicillin (100 ug/mL)

ORF Nucleotide >RG233319 representing NM_001267869
Sequence: Red=Cloning site Blue=ORF Green=Tags(s)

TTTTGTAATACGACTCACTATAGGGCGGCCGGGAATTCGTCGACTGGATCCGGTACCGAGGAGATCTGCC

GCCGCGATCGCC

ATCCGCCAGGAGCTCAACGTCACGGCCGCGGCAGCC

ACGCGTACGCGGCCGCTCGAG - GFP Tag - GTTTAA

Protein Sequence: >RG233319 representing NM_001267869

Red=Cloning site Green=Tags(s)

MQVNFVSYVQLTSRALPSLTDSKGSLVVVSSLLGRVPTSFSTPYSAAKFALDGFFGSLRRELDVQDVNVA ITMCVLGLRDRASAAEAVRGVTRVKAAPGPKAALAVIRGGATRAAGVFYPWRFRLLCLLRRWLPRPRAWF

IRQELNVTAAAA

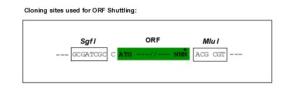
TRTRPLE - GFP Tag - V

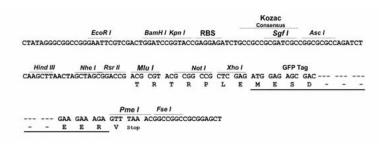
Restriction Sites: Sgfl-Mlul



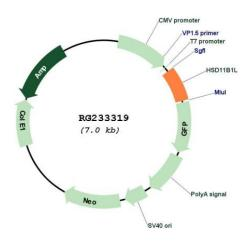


Cloning Scheme:





Plasmid Map:



ACCN: NM 001267869

ORF Size: 456 bp

OTI Disclaimer: The molecular sequence of this clone aligns with the gene accession number as a point of

reference only. However, individual transcript sequences of the same gene can differ through naturally occurring variations (e.g. polymorphisms), each with its own valid existence. This clone is substantially in agreement with the reference, but a complete review of all prevailing

variants is recommended prior to use. More info

OTI Annotation: This clone was engineered to express the complete ORF with an expression tag. Expression

varies depending on the nature of the gene.



HSD11B1L (NM_001267869) Human Tagged ORF Clone - RG233319

Components: The ORF clone is ion-exchange column purified and shipped in a 2D barcoded Matrix tube

containing 10ug of transfection-ready, dried plasmid DNA (reconstitute with 100 ul of water).

Reconstitution Method: 1. Centrifuge at 5,000xg for 5min.

2. Carefully open the tube and add 100ul of sterile water to dissolve the DNA.

3. Close the tube and incubate for 10 minutes at room temperature.

4. Briefly vortex the tube and then do a quick spin (less than 5000xg) to concentrate the liquid

at the bottom.

5. Store the suspended plasmid at -20°C. The DNA is stable for at least one year from date of

shipping when stored at -20°C.

RefSeq: <u>NM 001267869.2</u>

 RefSeq Size:
 1785 bp

 RefSeq ORF:
 459 bp

 Locus ID:
 374875

 UniProt ID:
 Q7Z5|1

 Cytogenetics:
 19p13.3

Protein Families: Druggable Genome

Gene Summary: This gene is a member of the hydroxysteroid dehydrogenase family. The encoded protein is

similar to an enzyme that catalyzes the interconversion of inactive to active glucocorticoids (e.g. cortisone). Alternatively spliced transcript variants encoding multiple isoforms have been

observed for this gene. [provided by RefSeq, Jun 2012]