

## **Product datasheet for RG233288**

## HMGN3 (NM 001201363) Human Tagged ORF Clone

**Product data:** 

**Product Type:** Expression Plasmids

Product Name: HMGN3 (NM\_001201363) Human Tagged ORF Clone

Tag: TurboGFP Symbol: HMGN3

Synonyms: PNAS-24; PNAS-25; TRIP7

Mammalian Cell Neomycin

Selection:

**Vector:** pCMV6-AC-GFP (PS100010)

E. coli Selection: Ampicillin (100 ug/mL)

ORF Nucleotide >RG233288 representing NM\_001201363
Sequence: Red=Cloning site Blue=ORF Green=Tags(s)

TTTTGTAATACGACTCACTATAGGGCGGCCGGGAATTCGTCGACTGGATCCGGTACCGAGGAGATCTGCC

GCCGCGATCGCC

GAGAGCACAGAAAACTGAATCTGTAGATAACGAGGGAGAA

ACGCGTACGCGGCCGCTCGAG - GFP Tag - GTTTAA

**Protein Sequence:** >RG233288 representing NM\_001201363

Red=Cloning site Green=Tags(s)

MPKRKSPENTEGKDGSKVTKQEPTRRSARLSAKPAPPKPEPKPRKTSAKKEPGAKISRGAKGKKEEKQEA

GKEGTAPSENGETKAEEIHISRSTVNVSTSRGTPPSTLSVKGQIETVRAQKTESVDNEGE

TRTRPLE - GFP Tag - V

**Restriction Sites:** Sgfl-Mlul



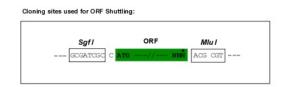
**OriGene Technologies, Inc.** 9620 Medical Center Drive, Ste 200

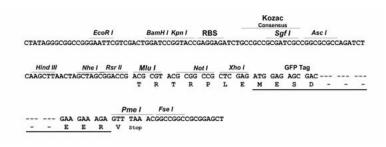
CN: techsupport@origene.cn

Rockville, MD 20850, US Phone: +1-888-267-4436 https://www.origene.com techsupport@origene.com EU: info-de@origene.com



## **Cloning Scheme:**





**ACCN:** NM\_001201363

ORF Size: 390 bp

**OTI Disclaimer:** The molecular sequence of this clone aligns with the gene accession number as a point of

reference only. However, individual transcript sequences of the same gene can differ through naturally occurring variations (e.g. polymorphisms), each with its own valid existence. This clone is substantially in agreement with the reference, but a complete review of all prevailing

variants is recommended prior to use. More info

OTI Annotation: This clone was engineered to express the complete ORF with an expression tag. Expression

varies depending on the nature of the gene.

**Components:** The ORF clone is ion-exchange column purified and shipped in a 2D barcoded Matrix tube

containing 10ug of transfection-ready, dried plasmid DNA (reconstitute with 100 ul of water).

**Reconstitution Method:** 1. Centrifuge at 5,000xg for 5min.

2. Carefully open the tube and add 100ul of sterile water to dissolve the DNA.

3. Close the tube and incubate for 10 minutes at room temperature.

4. Briefly vortex the tube and then do a quick spin (less than 5000xg) to concentrate the liquid

at the bottom.

5. Store the suspended plasmid at -20°C. The DNA is stable for at least one year from date of

shipping when stored at -20°C.

**RefSeq:** <u>NM 001201363.2</u>

RefSeq Size: 1028 bp RefSeq ORF: 393 bp



 Locus ID:
 9324

 UniProt ID:
 Q15651

 Cytogenetics:
 6q14.1

**Protein Families:** Druggable Genome

**Gene Summary:** The protein encoded by this gene binds thyroid hormone receptor beta in the presence of

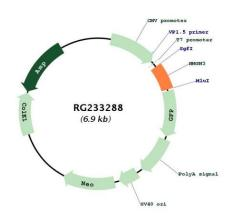
thyroid hormone. The encoded protein, a member of the HMGN protein family, is thought to

reduce the compactness of the chromatin fiber in nucleosomes, thereby enhancing transcription from chromatin templates. Alternatively spliced transcript variants encoding

different isoforms have been found for this gene. There is a related pseudogene on

chromosome 1. [provided by RefSeq, Jan 2016]

## **Product images:**



Circular map for RG233288