

Product datasheet for RG233266

9620 Medical Center Drive, Ste 200 Rockville, MD 20850, US Phone: +1-888-267-4436 https://www.origene.com techsupport@origene.com EU: info-de@origene.com CN: techsupport@origene.cn

OriGene Technologies, Inc.

Insulin (INS) (NM 001185098) Human Tagged ORF Clone

Product data:

Product Type: Expression Plasmids

Product Name: Insulin (INS) (NM_001185098) Human Tagged ORF Clone

Tag: TurboGFP

Symbol: INS

Synonyms: IDDM; IDDM1; IDDM2; ILPR; IRDN; MODY10; PNDM4

Mammalian Cell Neomycin

Selection:

Vector: pCMV6-AC-GFP (PS100010)

E. coli Selection: Ampicillin (100 ug/mL)

ORF Nucleotide >RG233266 representing NM_001185098
Sequence: Red=Cloning site Blue=ORF Green=Tags(s)

TTTTGTAATACGACTCACTATAGGGCGGCCGGGAATTCGTCGACTGGATCCGGTACCGAGGAGATCTGCC

GCCGCGATCGCC

ATGGCCCTGTGGATGCGCCTCCTGCCCCTGCTGCGCGCTGCTGGCCCCTCTGGGGACCTGACCCAGCCGCAGCCTTTGTGAACCAACACCTGTGCGGCTCACACCTGGTGGAAGCTCTCTACCTAGTGTGCGGGAACGAGGCTTCTTCTACACACCCCAAGACCCGCCGGGAGGCAGAGGACCTGCAGGTGGGGCAGGTGGAGCTGGGCGGGGGGCCCTGGTGCAGGAGCCTGCAGCCCTTGGAACCCTGCAGAAGCGTGGCATTGTGGAAC

AATGCTGTACCAGCATCTGCTCCCTCTACCAGCTGGAGAACTACTGCAAC

ACGCGTACGCGGCCGCTCGAG - GFP Tag - GTTTAA

Protein Sequence: >RG233266 representing NM_001185098

Red=Cloning site Green=Tags(s)

MALWMRLLPLLALLALWGPDPAAAFVNQHLCGSHLVEALYLVCGERGFFYTPKTRREAEDLQVGQVELGG

GPGAGSLQPLALEGSLQKRGIVEQCCTSICSLYQLENYCN

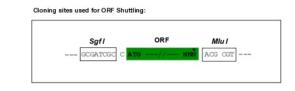
TRTRPLE - GFP Tag - V

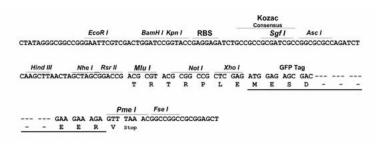
Restriction Sites: Sgfl-Mlul



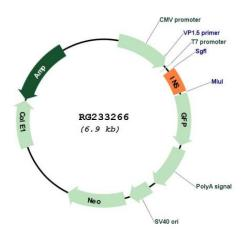


Cloning Scheme:





Plasmid Map:



ACCN: NM 001185098

ORF Size: 330 bp

OTI Disclaimer: The molecular sequence of this clone aligns with the gene accession number as a point of

reference only. However, individual transcript sequences of the same gene can differ through naturally occurring variations (e.g. polymorphisms), each with its own valid existence. This clone is substantially in agreement with the reference, but a complete review of all prevailing

variants is recommended prior to use. More info

Insulin (INS) (NM_001185098) Human Tagged ORF Clone - RG233266

OTI Annotation: This clone was engineered to express the complete ORF with an expression tag. Expression

varies depending on the nature of the gene.

Components: The ORF clone is ion-exchange column purified and shipped in a 2D barcoded Matrix tube

containing 10ug of transfection-ready, dried plasmid DNA (reconstitute with 100 ul of water).

Reconstitution Method: 1. Centrifuge at 5,000xg for 5min.

2. Carefully open the tube and add 100ul of sterile water to dissolve the DNA.

3. Close the tube and incubate for 10 minutes at room temperature.

4. Briefly vortex the tube and then do a quick spin (less than 5000xg) to concentrate the liquid

at the bottom.

5. Store the suspended plasmid at -20°C. The DNA is stable for at least one year from date of

shipping when stored at -20°C.

RefSeq: <u>NM 001185098.2</u>

 RefSeq Size:
 648 bp

 RefSeq ORF:
 333 bp

 Locus ID:
 3630

 UniProt ID:
 P01308

 Cytogenetics:
 11p15.5

Protein Families: Druggable Genome, ES Cell Differentiation/IPS, Secreted Protein

Protein Pathways: Insulin signaling pathway, Maturity onset diabetes of the young, mTOR signaling pathway,

Oocyte meiosis, Progesterone-mediated oocyte maturation, Prostate cancer, Regulation of actin cytoskeleton, Regulation of autophagy, Type I diabetes mellitus, Type II diabetes mellitus

Gene Summary: This gene encodes insulin, a peptide hormone that plays a vital role in the regulation of

carbohydrate and lipid metabolism. After removal of the precursor signal peptide, proinsulin is post-translationally cleaved into three peptides: the B chain and A chain peptides, which are covalently linked via two disulfide bonds to form insulin, and C-peptide. Binding of insulin to the insulin receptor (INSR) stimulates glucose uptake. A multitude of mutant alleles with phenotypic effects have been identified, including insulin-dependent diabetes mellitus, permanent neonatal diabetes diabetes mellitus, maturity-onset diabetes of the young type 10 and hyperproinsulinemia. There is a read-through gene, INS-IGF2, which overlaps with this gene at the 5' region and with the IGF2 gene at the 3' region. [provided by RefSeq, May 2020]