

Product datasheet for RG233246

9620 Medical Center Drive, Ste 200 Rockville, MD 20850, US Phone: +1-888-267-4436 https://www.origene.com techsupport@origene.com EU: info-de@origene.com CN: techsupport@origene.cn

OriGene Technologies, Inc.

Midkine (MDK) (NM_001270552) Human Tagged ORF Clone

Product data:

Product Type: Expression Plasmids

Product Name: Midkine (MDK) (NM_001270552) Human Tagged ORF Clone

Tag: TurboGFP Symbol: Midkine

Synonyms: ARAP; MK; NEGF2

Mammalian Cell Neomycin

Selection:

Vector: pCMV6-AC-GFP (PS100010)

E. coli Selection: Ampicillin (100 ug/mL)

ORF Nucleotide >RG233246 representing NM_001270552 Sequence: Red=Cloning site Blue=ORF Green=Tags(s)

TTTTGTAATACGACTCACTATAGGGCGGCCGGGAATTCGTCGACTGGATCCGGTACCGAGGAGATCTGCC

GCCGCGATCGCC

ATGCAGCACCGAGGCTTCCTCCTCCTCACCCTCCTCGCCCTGCTGGCGCTCACCTCCGCGGTCGCCAAAA AGAAAGCCGACTGCAAGTACAAGTTTGAGAACTGGGGTGCGTGTGATGGGGGCACAGGCACCAAAGTCCG CCAAGGCACCCTGAAGAAGGCGCGCTACAAATGCTCAGTGCCAGGAGACCATCCGCGTCACCAAGCCCTGC

ACCCCCAAGACCAAAGCAAAGGCCAAAGCCAAGAAAGGGAAGGGAAAGGAC

ACGCGTACGCGGCCGCTCGAG - GFP Tag - GTTTAA

Protein Sequence: >RG233246 representing NM_001270552

Red=Cloning site Green=Tags(s)

 ${\tt MQHRGFLLLTLLALLALTSAVAKKKADCKYKFENWGACDGGTGTKVRQGTLKKARYNAQCQETIRVTKPC}$

TPKTKAKAKAKKGKGKD

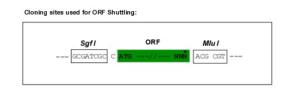
TRTRPLE - GFP Tag - V

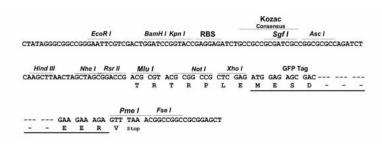
Restriction Sites: Sgfl-Mlul





Cloning Scheme:





ACCN: NM_001270552

ORF Size: 261 bp

OTI Disclaimer: The molecular sequence of this clone aligns with the gene accession number as a point of

reference only. However, individual transcript sequences of the same gene can differ through naturally occurring variations (e.g. polymorphisms), each with its own valid existence. This clone is substantially in agreement with the reference, but a complete review of all prevailing

variants is recommended prior to use. More info

OTI Annotation: This clone was engineered to express the complete ORF with an expression tag. Expression

varies depending on the nature of the gene.

Components: The ORF clone is ion-exchange column purified and shipped in a 2D barcoded Matrix tube

containing 10ug of transfection-ready, dried plasmid DNA (reconstitute with 100 ul of water).

Reconstitution Method: 1. Centrifuge at 5,000xg for 5min.

2. Carefully open the tube and add 100ul of sterile water to dissolve the DNA.

3. Close the tube and incubate for 10 minutes at room temperature.

4. Briefly vortex the tube and then do a quick spin (less than 5000xg) to concentrate the liquid

at the bottom.

5. Store the suspended plasmid at -20°C. The DNA is stable for at least one year from date of

shipping when stored at -20°C.

RefSeq: NM 001270552.2

RefSeq Size: 730 bp



 RefSeq ORF:
 264 bp

 Locus ID:
 4192

 UniProt ID:
 P21741

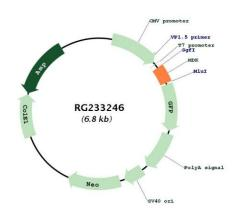
 Cytogenetics:
 11p11.2

Protein Families: Druggable Genome, Secreted Protein, Transmembrane

Gene Summary: This gene encodes a member of a small family of secreted growth factors that binds heparin

and responds to retinoic acid. The encoded protein promotes cell growth, migration, and angiogenesis, in particular during tumorigenesis. This gene has been targeted as a therapeutic for a variety of different disorders. Alternatively spliced transcript variants encoding multiple isoforms have been observed. [provided by RefSeq, Jul 2012]

Product images:



Circular map for RG233246