

Product datasheet for RG232338

HLA-DQB1 (NM 001243961) Human Tagged ORF Clone

Product data:

Product Type: Expression Plasmids

Product Name: HLA-DQB1 (NM_001243961) Human Tagged ORF Clone

Tag: TurboGFP Symbol: HLA-DQB1

Synonyms: CELIAC1; HLA-DQB; IDDM1

Mammalian Cell Nec

Selection:

Neomycin

Vector: pCMV6-AC-GFP (PS100010)

E. coli Selection: Ampicillin (100 ug/mL)

ORF Nucleotide >RG232338 representing NM_001243961
Sequence: Red=Cloning site Blue=ORF Green=Tags(s)

 ${\tt TTTTGTAATACGACTCACTATAGGGCGGCCGGGAATTCGTCGACTGGATCCGGTACCGAGGAGATCTGCC}$

GCCGCGATCGCC

ATGTCTTGGAAGAAGGCTTTGCGGATCCCCGGAGACCTTCGGGTAGCAACTGTCACCTTGATGCTGGCGA
TGCTGAGCTCCCTACTGGCTGAGGGCAGAGACTCTCCCGAGGATTTCGTGTTCCAGTTTAAGGGCATGTG
CTACTTCACCAACGGGACGGAGCGCGTCGTCTTGTGACCAGATACATCTATAACCGAGAGGAGTACGCG
CGCTTCGACAGCGACGGGGGGGTGTACCGCGCGGTGACGCCGCAGGGGCGCCTGATGCCGAGTACTGGA
ACAGCCAGAAGGAAGTCCTGGAGGGGACCCGGGCGGAGTTGGACACGGTGTGCAGACACAACTACGAGGT
GGCGTTCCGCGGGATCTTGCAGAGGAGAGATGGAGCCCACAGTGACCATCTCCCCATCCAGGACAGAGGCC
CTCAACCACCACAACCTGCTGGTCTGCTCGGTGACAGATTTCTATCCAGGCCAGATCAAAGTCCGGTGGT
TTCGGAATGATCAGGAGGAGACAGCCGGCGTTGTGTCCACCCCCCTTATTAGGAATGGTGACTGGACTTT
CCAGATCCTGGTGATGCTGGAAATGACTCCCCAGCGTGGAGATGTCTACACCTGCCACGTGGAGCACCCC
AGCCTCCAGAGCCCCATCACCGTGGAGTGGCGGGCTCAGTCTGAATCTGCCCAGAGCAAGATGCTGAGTG
GCGTTGGAGGCTTCGTGCTGGGGCTGATCTTCCTTGGGCTGGGCCTTATCATCCGTCAAAGGAGTCAGAA

AGGACCTCAAGGGCCTCCACCAGCAGGGCTTCTGCAC

ACGCGTACGCGGCCGCTCGAG - GFP Tag - GTTTAA



OriGene Technologies, Inc. 9620 Medical Center Drive, Ste 200

CN: techsupport@origene.cn

Rockville, MD 20850, US Phone: +1-888-267-4436 https://www.origene.com techsupport@origene.com EU: info-de@origene.com



Protein Sequence: >RG232338 representing NM_001243961

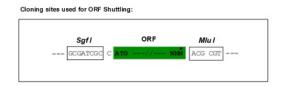
Red=Cloning site Green=Tags(s)

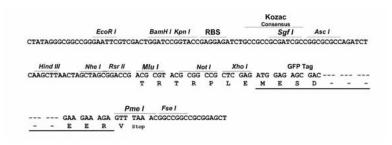
MSWKKALRIPGDLRVATVTLMLAMLSSLLAEGRDSPEDFVFQFKGMCYFTNGTERVRLVTRYIYNREEYA RFDSDVGVYRAVTPQGRPDAEYWNSQKEVLEGTRAELDTVCRHNYEVAFRGILQRRVEPTVTISPSRTEA LNHHNLLVCSVTDFYPGQIKVRWFRNDQEETAGVVSTPLIRNGDWTFQILVMLEMTPQRGDVYTCHVEHP SLQSPITVEWRAQSESAQSKMLSGVGGFVLGLIFLGLGLIIRQRSQKGPQGPPPAGLLH

Restriction Sites:

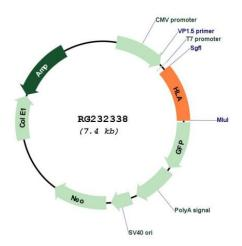
Sgfl-Mlul

Cloning Scheme:





Plasmid Map:



ACCN: NM_001243961

ORF Size: 807 bp



OTI Disclaimer:

Due to the inherent nature of this plasmid, standard methods to replicate additional amounts of DNA in E. coli are highly likely to result in mutations and/or rearrangements. Therefore, OriGene does not guarantee the capability to replicate this plasmid DNA. Additional amounts of DNA can be purchased from OriGene with batch-specific, full-sequence verification at a reduced cost. Please contact our customer care team at custsupport@origene.com or by calling 301.340.3188 option 3 for pricing and delivery.

The molecular sequence of this clone aligns with the gene accession number as a point of reference only. However, individual transcript sequences of the same gene can differ through naturally occurring variations (e.g. polymorphisms), each with its own valid existence. This clone is substantially in agreement with the reference, but a complete review of all prevailing variants is recommended prior to use. <u>More info</u>

OTI Annotation: This clone was engineered to express the complete ORF with an expression tag. Expression

varies depending on the nature of the gene.

Components: The ORF clone is ion-exchange column purified and shipped in a 2D barcoded Matrix tube

containing 10ug of transfection-ready, dried plasmid DNA (reconstitute with 100 ul of water).

Reconstitution Method: 1. Centrifuge at 5,000xg for 5min.

2. Carefully open the tube and add 100ul of sterile water to dissolve the DNA.

3. Close the tube and incubate for 10 minutes at room temperature.

4. Briefly vortex the tube and then do a quick spin (less than 5000xg) to concentrate the liquid

at the bottom.

5. Store the suspended plasmid at -20°C. The DNA is stable for at least one year from date of

shipping when stored at -20°C.

RefSeq: <u>NM 001243961.2</u>

RefSeq Size: 1664 bp
RefSeq ORF: 810 bp
Locus ID: 3119
Cytogenetics: 6p21.32

Protein Families: Transmembrane

Protein Pathways: Allograft rejection, Antigen processing and presentation, Asthma, Autoimmune thyroid

disease, Cell adhesion molecules (CAMs), Graft-versus-host disease, Systemic lupus

erythematosus, Type I diabetes mellitus, Viral myocarditis



Gene Summary:

HLA-DQB1 belongs to the HLA class II beta chain paralogs. This class II molecule is a heterodimer consisting of an alpha (DQA) and a beta chain (DQB), both anchored in the membrane. It plays a central role in the immune system by presenting peptides derived from extracellular proteins. Class II molecules are expressed in antigen presenting cells (APC: B lymphocytes, dendritic cells, macrophages). The beta chain is approximately 26-28 kDa and it contains six exons. Exon 1 encodes the leader peptide, exons 2 and 3 encode the two extracellular domains, exon 4 encodes the transmembrane domain and exon 5 encodes the cytoplasmic tail. Within the DQ molecule both the alpha chain and the beta chain contain the polymorphisms specifying the peptide binding specificities, resulting in up to four different molecules. Typing for these polymorphisms is routinely done for bone marrow transplantation. Alternative splicing results in multiple transcript variants. [provided by RefSeq, Sep 2011]