

Product datasheet for RG232290

Rockville, MD 20850, US Phone: +1-888-267-4436 https://www.origene.com techsupport@origene.com EU: info-de@origene.com

CN: techsupport@origene.cn

OriGene Technologies, Inc. 9620 Medical Center Drive, Ste 200

MS4A6A (NM_001247999) Human Tagged ORF Clone

Product data:

Product Type: Expression Plasmids

Product Name: MS4A6A (NM 001247999) Human Tagged ORF Clone

Tag: TurboGFP Symbol: MS4A6A

Synonyms: 4SPAN3; 4SPAN3.2; CD20L3; CDA01; MS4A6; MST090; MSTP090

Mammalian Cell

Selection:

Neomycin

Vector: pCMV6-AC-GFP (PS100010)

E. coli Selection: Ampicillin (100 ug/mL)

ORF Nucleotide >RG232290 representing NM_001247999
Sequence: Red=Cloning site Blue=ORF Green=Tags(s)

 ${\tt TTTTGTAATACGACTCACTATAGGGCGGCCGGGAATTCGTCGACTGGATCCGGTACCGAGGAGATCTGCC}$

GCCGCGATCGCC

ACGCGTACGCGGCCGCTCGAG - GFP Tag - GTTTAA





Protein Sequence: >RG232290 representing NM_001247999

Red=Cloning site Green=Tags(s)

MVLLKLLEVYRKGSAGTFHKSTIFGNTIMTSQPVPNETIIVLPSNVINFSQAEKPEPTNQGQDSLKKHLH AEIKVIGTIQILCGMMVLSLGIILASASFSPNFTQVTSTLLNSAYPFIGPFFFIISGSLSIATEKRLTKL LVHSSLVGSILSALSALVGFIILSVKQATLNPASLQCELDKNNIPTRSYVSYFYHDSLYTTDCYTAKASL


AGTLSLMLICTLLEFCLAVLTAVLRWKQAYSDFPGVSVLAGFT

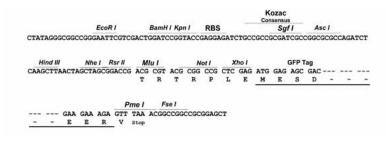
TRTRPLE - GFP Tag - V

Restriction Sites:

Sgfl-Mlul

Cloning Scheme:





ACCN: NM_001247999

ORF Size: 759 bp

OTI Disclaimer: The molecular sequence of this clone aligns with the gene accession number as a point of

reference only. However, individual transcript sequences of the same gene can differ through naturally occurring variations (e.g. polymorphisms), each with its own valid existence. This clone is substantially in agreement with the reference, but a complete review of all prevailing

variants is recommended prior to use. More info

OTI Annotation: This clone was engineered to express the complete ORF with an expression tag. Expression

varies depending on the nature of the gene.

Components: The ORF clone is ion-exchange column purified and shipped in a 2D barcoded Matrix tube

containing 10ug of transfection-ready, dried plasmid DNA (reconstitute with 100 ul of water).



Reconstitution Method:

- 1. Centrifuge at 5,000xg for 5min.
- 2. Carefully open the tube and add 100ul of sterile water to dissolve the DNA.
- 3. Close the tube and incubate for 10 minutes at room temperature.
- 4. Briefly vortex the tube and then do a quick spin (less than 5000xg) to concentrate the liquid at the bottom.
- 5. Store the suspended plasmid at -20°C. The DNA is stable for at least one year from date of shipping when stored at -20°C.

RefSeq: NM 001247999.1, NP 001234928.1

 RefSeq Size:
 1751 bp

 RefSeq ORF:
 762 bp

 Locus ID:
 64231

 UniProt ID:
 Q9H2W1

Cytogenetics: 11q12.2

Protein Families: Druggable Genome, Transmembrane

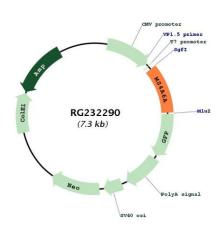
Gene Summary: This gene encodes a member of the membrane-spanning 4A gene family. Members of this

nascent protein family are characterized by common structural features and similar

intron/exon splice boundaries and display unique expression patterns among hematopoietic cells and nonlymphoid tissues. The gene encoding this protein is localized to 11q12.1, among a cluster of family members. Alternative splicing of this gene results in several transcript

variants that encode different protein isoforms. [provided by RefSeq, Oct 2011]

Product images:



Circular map for RG232290