

Product datasheet for RG231897

IL7 (NM_001199887) Human Tagged ORF Clone

Product data:

Product Type: Expression Plasmids

Product Name: IL7 (NM_001199887) Human Tagged ORF Clone

Tag: TurboGFP

Symbol: IL7

Synonyms: IL-7

Mammalian Cell Neomycin

Selection:

Vector: pCMV6-AC-GFP (PS100010)

E. coli Selection: Ampicillin (100 ug/mL)

ORF Nucleotide >RG231897 representing NM_001199887
Sequence: Red=Cloning site Blue=ORF Green=Tags(s)

TTTTGTAATACGACTCACTATAGGGCGGCCGGGAATTCGTCGACTGGATCCGGTACCGAGGAGATCTGCC

GCCGCGATCGCC

ATGTTCCATGTTTCTTTTAGGTATATCTTTGGACTTCCTCCCCTGATCCTTGTTCTGTTGCCAGTAGCAT CATCTGATTGTGATATTGAAGGTAAAGATGGCAAACAATATGAGAGTGTTCTAATGGTCAGCATCGATCA ATTATTGGACAGCATGAAAGAAATTGGTAGCAATTGCCTGAATAATGAATTTAACTTTTTTAAAAGACAT ATCTGTGATGCTAATAAGGAAGGTATGTTTTTATTCCGTGCTGCTCGCAAGTTGAGGCAATTTCTTAAAA TGAATAGCACTGGTGATTTTGATCTCCACTTATTAAAAGTTTCAGAAGGCACAACAATACTGTTGAACTG CACTGGCCAGGAAGAAAAATAAATCTTTAAAAGGAACAGAAAAAACTGAATGACTTGTGTTTCCTAAAGAGA CTATTACAAGAGATAAAAACTTGTTGGAATAAAAATTTTGATGGGCACTAAAGAACAC

ACGCGTACGCGGCCGCTCGAG - GFP Tag - GTTTAA

Protein Sequence: >RG231897 representing NM_001199887

Red=Cloning site Green=Tags(s)

MFHVSFRYIFGLPPLILVLLPVASSDCDIEGKDGKQYESVLMVSIDQLLDSMKEIGSNCLNNEFNFFKRH ICDANKEGMFLFRAARKLRQFLKMNSTGDFDLHLLKVSEGTTILLNCTGQEENKSLKEQKKLNDLCFLKR

LLQEIKTCWNKILMGTKEH

TRTRPLE - GFP Tag - V

Restriction Sites: Sgfl-Mlul



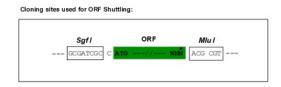
OriGene Technologies, Inc. 9620 Medical Center Drive, Ste 200

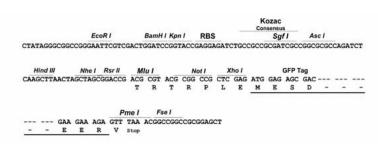
CN: techsupport@origene.cn

Rockville, MD 20850, US Phone: +1-888-267-4436 https://www.origene.com techsupport@origene.com EU: info-de@origene.com

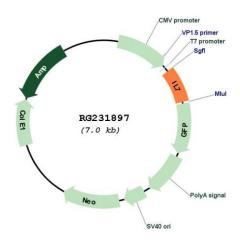


Cloning Scheme:





Plasmid Map:



ACCN: NM 001199887

ORF Size: 477 bp

OTI Disclaimer: The molecular sequence of this clone aligns with the gene accession number as a point of

reference only. However, individual transcript sequences of the same gene can differ through naturally occurring variations (e.g. polymorphisms), each with its own valid existence. This clone is substantially in agreement with the reference, but a complete review of all prevailing

variants is recommended prior to use. More info

OTI Annotation: This clone was engineered to express the complete ORF with an expression tag. Expression

varies depending on the nature of the gene.



Components: The ORF clone is ion-exchange column purified and shipped in a 2D barcoded Matrix tube

containing 10ug of transfection-ready, dried plasmid DNA (reconstitute with 100 ul of water).

Reconstitution Method: 1. Centrifuge at 5,000xg for 5min.

2. Carefully open the tube and add 100ul of sterile water to dissolve the DNA.

3. Close the tube and incubate for 10 minutes at room temperature.

4. Briefly vortex the tube and then do a quick spin (less than 5000xg) to concentrate the liquid

at the bottom.

5. Store the suspended plasmid at -20°C. The DNA is stable for at least one year from date of

shipping when stored at -20°C.

RefSeq: <u>NM 001199887.1</u>, <u>NP 001186816.1</u>

 RefSeq Size:
 2035 bp

 RefSeq ORF:
 480 bp

 Locus ID:
 3574

 UniProt ID:
 P13232

 Cytogenetics:
 8q21.13

Protein Families: Druggable Genome, Secreted Protein

Protein Pathways: Cytokine-cytokine receptor interaction, Hematopoietic cell lineage, Jak-STAT signaling pathway

Gene Summary: The protein encoded by this gene is a cytokine important for B and T cell development. This

cytokine and the hepatocyte growth factor (HGF) form a heterodimer that functions as a prepro-B cell growth-stimulating factor. IL7 is found to be a cofactor for V(D)J rearrangement of the T cell receptor beta (TCRB) during early T cell development. This cytokine can be produced locally by intestinal epithelial and epithelial goblet cells, and may serve as a regulatory factor for intestinal mucosal lymphocytes. IL7 plays an essential role in lymphoid cell survival, and in

the maintenance of naive and memory T cells. Alternative splicing results in multiple

transcript variants encoding distinct isoforms. Additional splice variants have been described but their presence in normal tissues has not been confirmed. Severe acute respiratory syndrome coronavirus 2 (SARS-CoV-2) infection can be a potent inducer of proinflammatory cytokines and chemokines which may defend against the infection, but may also mediate destructive lung injury. Elevated serum IL7 levels, together with several other circulating cytokines and chemokines, has been found to be associated with the severity of Coronavirus

Disease 19 (COVID-19). [provided by RefSeq, Jul 2020]