

Product datasheet for RG231893

INSL3 (NM 001265587) Human Tagged ORF Clone

Product data:

Product Type: Expression Plasmids

Product Name: INSL3 (NM_001265587) Human Tagged ORF Clone

Tag: TurboGFP

Symbol: INSL3

Synonyms: ley-I-L; RLF; RLNL

Mammalian Cell Neomycin

Selection:

Vector: pCMV6-AC-GFP (PS100010)

E. coli Selection: Ampicillin (100 ug/mL)

ORF Nucleotide >RG231893 representing NM_001265587
Sequence: Red=Cloning site Blue=ORF Green=Tags(s)

TTTTGTAATACGACTCACTATAGGGCGGCCGGGAATTCGTCGACTGGATCCGGTACCGAGGAGATCTGCC

GCCGCGATCGCC

 ${\tt CCAACCCTGCACGCTACTGCTGCCTCAGTGGCTGTACCCAACAAGACCTGC}$

ACGCGTACGCGGCCGCTCGAG - GFP Tag - GTTTAA

Protein Sequence: >RG231893 representing NM_001265587

Red=Cloning site Green=Tags(s)

MDPRLPAWALVLLGPALVFALGPAPTPEMREKLCGHHFVRALVRVCGGPRWSTEARRPATGGDQRESHSV SQAGLKLLSSSNPPTLTFQSVGISDVSCYSGWRDDICSMGWWPTVISRWDLACSPCPRPLTITATTVQLP

PTLHATAASVAVPNKTC

TRTRPLE - GFP Tag - V

Restriction Sites: Sgfl-Mlul



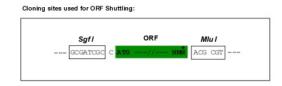
OriGene Technologies, Inc. 9620 Medical Center Drive, Ste 200

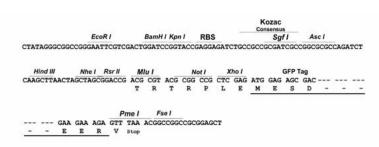
CN: techsupport@origene.cn

Rockville, MD 20850, US Phone: +1-888-267-4436 https://www.origene.com techsupport@origene.com EU: info-de@origene.com

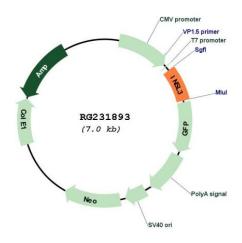


Cloning Scheme:





Plasmid Map:



ACCN: NM 001265587

ORF Size: 471 bp



OTI Disclaimer:

Due to the inherent nature of this plasmid, standard methods to replicate additional amounts of DNA in E. coli are highly likely to result in mutations and/or rearrangements. Therefore, OriGene does not guarantee the capability to replicate this plasmid DNA. Additional amounts of DNA can be purchased from OriGene with batch-specific, full-sequence verification at a reduced cost. Please contact our customer care team at customercom or by calling 301.340.3188 option 3 for pricing and delivery.

The molecular sequence of this clone aligns with the gene accession number as a point of reference only. However, individual transcript sequences of the same gene can differ through naturally occurring variations (e.g. polymorphisms), each with its own valid existence. This clone is substantially in agreement with the reference, but a complete review of all prevailing variants is recommended prior to use. <u>More info</u>

OTI Annotation:

This clone was engineered to express the complete ORF with an expression tag. Expression varies depending on the nature of the gene.

Components:

The ORF clone is ion-exchange column purified and shipped in a 2D barcoded Matrix tube containing 10ug of transfection-ready, dried plasmid DNA (reconstitute with 100 ul of water).

Reconstitution Method:

- 1. Centrifuge at 5,000xg for 5min.
- 2. Carefully open the tube and add 100ul of sterile water to dissolve the DNA.
- 3. Close the tube and incubate for 10 minutes at room temperature.
- 4. Briefly vortex the tube and then do a quick spin (less than 5000xg) to concentrate the liquid at the bottom.
- 5. Store the suspended plasmid at -20°C. The DNA is stable for at least one year from date of shipping when stored at -20°C.

RefSeq: <u>NM 001265587.2</u>

 RefSeq Size:
 928 bp

 RefSeq ORF:
 474 bp

 Locus ID:
 3640

 UniProt ID:
 P51460

 Cytogenetics:
 19p13.11

Protein Families: Druggable Genome, Secreted Protein

Gene Summary:

This gene encodes a member of the insulin-like hormone superfamily. The encoded protein is mainly produced in gonadal tissues. Studies of the mouse counterpart suggest that this gene may be involved in the development of urogenital tract and female fertility. This protein may also act as a hormone to regulate growth and differentiation of gubernaculum, and thus mediating intra-abdominal testicular descent. Mutations in this gene may lead to

cryptorchidism. Alternate splicing results in multiple transcript variants. [provided by RefSeq,

May 2012]