

Product datasheet for RG231891

AK3 (NM 001199855) Human Tagged ORF Clone

Product data:

Product Type: Expression Plasmids

Product Name: AK3 (NM_001199855) Human Tagged ORF Clone

Tag: TurboGFP

Symbol: AK3

Synonyms: AK3L1; AK6; AKL3L; AKL3L1; FIX

Mammalian Cell Neomycin

Selection:

Vector: pCMV6-AC-GFP (PS100010)

E. coli Selection: Ampicillin (100 ug/mL)

ORF Nucleotide >RG231891 representing NM_001199855
Sequence: Red=Cloning site Blue=ORF Green=Tags(s)

TTTTGTAATACGACTCACTATAGGGCGGCCGGGAATTCGTCGACTGGATCCGGTACCGAGGAGATCTGCC

GCCGCGATCGCC

TTCCTACAAACTAAAGTTCCACAAAGAAGCCAGAAAGCTTCAGTTACTCCA

ACGCGTACGCGGCCGCTCGAG - GFP Tag - GTTTAA

Protein Sequence: >RG231891 representing NM_001199855

Red=Cloning site Green=Tags(s)

MTRLALHELKNLTQYSWLLDGFPRTLPQAEALDRAYQIDTVINLNVPFEVIKQRLTARWIHPASGRVYNI EFNPPKTVGIDDLTGEPLIQREDDKPETVIKRLKAYEDQTKPVLEYYQKKGVLETFSGTETNKIWPYVYA

FLQTKVPQRSQKASVTP

TRTRPLE - GFP Tag - V

Restriction Sites: Sgfl-Mlul



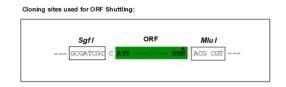
OriGene Technologies, Inc. 9620 Medical Center Drive, Ste 200

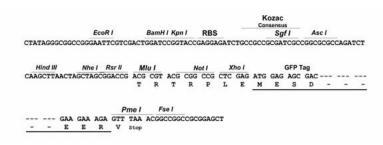
CN: techsupport@origene.cn

Rockville, MD 20850, US Phone: +1-888-267-4436 https://www.origene.com techsupport@origene.com EU: info-de@origene.com

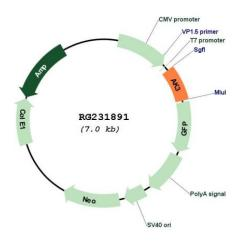


Cloning Scheme:





Plasmid Map:



ACCN: NM 001199855

ORF Size: 471 bp

OTI Disclaimer: The molecular sequence of this clone aligns with the gene accession number as a point of

reference only. However, individual transcript sequences of the same gene can differ through naturally occurring variations (e.g. polymorphisms), each with its own valid existence. This clone is substantially in agreement with the reference, but a complete review of all prevailing

variants is recommended prior to use. More info

OTI Annotation: This clone was engineered to express the complete ORF with an expression tag. Expression

varies depending on the nature of the gene.

AK3 (NM_001199855) Human Tagged ORF Clone - RG231891

Components: The ORF clone is ion-exchange column purified and shipped in a 2D barcoded Matrix tube

containing 10ug of transfection-ready, dried plasmid DNA (reconstitute with 100 ul of water).

Reconstitution Method: 1. Centrifuge at 5,000xg for 5min.

2. Carefully open the tube and add 100ul of sterile water to dissolve the DNA.

3. Close the tube and incubate for 10 minutes at room temperature.

4. Briefly vortex the tube and then do a quick spin (less than 5000xg) to concentrate the liquid

at the bottom.

5. Store the suspended plasmid at -20°C. The DNA is stable for at least one year from date of

shipping when stored at -20°C.

RefSeq: <u>NM 001199855.1</u>, <u>NP 001186784.1</u>

RefSeq Size: 4039 bp
RefSeq ORF: 474 bp
Locus ID: 50808
UniProt ID: Q9UIJ7
Cytogenetics: 9p24.1

Protein Families: Druggable Genome

Protein Pathways: Pyrimidine metabolism

Gene Summary: The protein encoded by this gene is a GTP:ATP phosphotransferase that is found in the

mitochondrial matrix. Several transcript variants encoding a few different isoforms have been

found for this gene. [provided by RefSeq, Dec 2010]