

Product datasheet for RG231869

OriGene Technologies, Inc. 9620 Medical Center Drive, Ste 200 Rockville, MD 20850, US

Rockville, MD 20850, US Phone: +1-888-267-4436 https://www.origene.com techsupport@origene.com EU: info-de@origene.com CN: techsupport@origene.cn

FGF1 (NM_001257206) Human Tagged ORF Clone

Product data:

Product Type: Expression Plasmids

Product Name: FGF1 (NM_001257206) Human Tagged ORF Clone

Tag: TurboGFP

Symbol: FGF1

Synonyms: AFGF; ECGF; ECGF-beta; ECGFA; ECGFB; FGF-1; FGF-alpha; FGFA; GLIO703; HBGF-1; HBGF1

Mammalian Cell

Selection:

Neomycin

Vector: pCMV6-AC-GFP (PS100010)

E. coli Selection: Ampicillin (100 ug/mL)

ORF Nucleotide >RG231869 representing NM_001257206
Sequence: Red=Cloning site Blue=ORF Green=Tags(s)

TTTTGTAATACGACTCACTATAGGGCGGCCGGGAATTCGTCGACTGGATCCGGTACCGAGGAGATCTGCC

GCCGCGATCGCC

ATGGCTGAAGGGGAAATCACCACCTTCACAGCCCTGACCGAGAAGTTTAATCTGCCTCCAGGGAATTACA AGAAGCCCAAACTCCTCTACTGTAGCAACGGGGGCCACTTCCTGAGGATCCTTCCGGATGGCACAGTGGA TGGGACAAGGGACAGGAGCGACCAGCACATTCAGCTGCAGCTCAGTGCGGAAAGCGTGGGGGAGGTGTAT ATAAAGAGTACCGAGACTGGCCAGTACTTGGCCATGGACACCCGACGGCTTTTATACGGCTCAACACCAA ATGAGGAATGTTTGTTCCTGGAAAGGCTGGAGGAGAACCATTACAACACCCTATATATCCAAGAAGCATGC AGAGAAGAATTGGTTTGTTCGCCTCAAGAAGAATGGGAGCTGCAAACGCGGTCCTCGGACTCACTATGGC

CAGAAAGCAATCTTGTTTCTCCCCCTGCCAGTCTCTTCTGAT

ACGCGTACGCGGCCGCTCGAG - GFP Tag - GTTTAA

Protein Sequence: >RG231869 representing NM_001257206

Red=Cloning site Green=Tags(s)

MAEGEITTFTALTEKFNLPPGNYKKPKLLYCSNGGHFLRILPDGTVDGTRDRSDQHIQLQLSAESVGEVY IKSTETGQYLAMDTDGLLYGSTPNEECLFLERLEENHYNTYISKKHAEKNWFVGLKKNGSCKRGPRTHYG

QKAILFLPLPVSSD

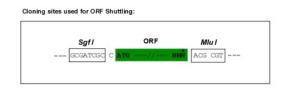
TRTRPLE - GFP Tag - V

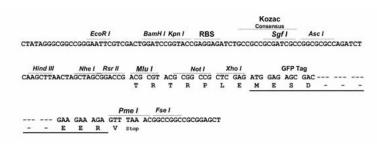
Restriction Sites: Sgfl-Mlul



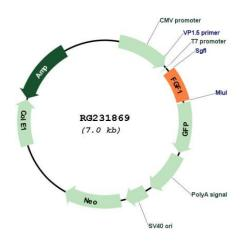


Cloning Scheme:





Plasmid Map:



ACCN: NM 001257206

ORF Size: 462 bp

OTI Disclaimer: The molecular sequence of this clone aligns with the gene accession number as a point of

reference only. However, individual transcript sequences of the same gene can differ through naturally occurring variations (e.g. polymorphisms), each with its own valid existence. This clone is substantially in agreement with the reference, but a complete review of all prevailing

variants is recommended prior to use. More info

OTI Annotation: This clone was engineered to express the complete ORF with an expression tag. Expression

varies depending on the nature of the gene.

FGF1 (NM_001257206) Human Tagged ORF Clone - RG231869

Components: The ORF clone is ion-exchange column purified and shipped in a 2D barcoded Matrix tube

containing 10ug of transfection-ready, dried plasmid DNA (reconstitute with 100 ul of water).

Reconstitution Method: 1. Centrifuge at 5,000xg for 5min.

2. Carefully open the tube and add 100ul of sterile water to dissolve the DNA.

3. Close the tube and incubate for 10 minutes at room temperature.

4. Briefly vortex the tube and then do a quick spin (less than 5000xg) to concentrate the liquid

at the bottom.

5. Store the suspended plasmid at -20°C. The DNA is stable for at least one year from date of

shipping when stored at -20°C.

RefSeq: <u>NM 001257206.2</u>

RefSeq Size: 4069 bp
RefSeq ORF: 465 bp
Locus ID: 2246
Cytogenetics: 5q31.3

Protein Families: Druggable Genome, Secreted Protein

Protein Pathways: MAPK signaling pathway, Melanoma, Pathways in cancer, Regulation of actin cytoskeleton

Gene Summary: The protein encoded by this gene is a member of the fibroblast growth factor (FGF) family.

FGF family members possess broad mitogenic and cell survival activities, and are involved in

a variety of biological processes, including embryonic development, cell growth, morphogenesis, tissue repair, tumor growth and invasion. This protein functions as a

modifier of endothelial cell migration and proliferation, as well as an angiogenic factor. It acts as a mitogen for a variety of mesoderm- and neuroectoderm-derived cells in vitro, thus is

thought to be involved in organogenesis. Multiple alternatively spliced variants encoding

different isoforms have been described. [provided by RefSeq, Jan 2009]