

Product datasheet for RG231795

UQCRB (NM 001254752) Human Tagged ORF Clone

Product data:

Product Type: Expression Plasmids

Product Name: UQCRB (NM_001254752) Human Tagged ORF Clone

Tag: TurboGFP
Symbol: UQCRB

Synonyms: MC3DN3; QCR7; QP-C; QPC; UQBC; UQBP; UQCR6; UQPC

Mammalian Cell Neomycin

Selection:

Vector: pCMV6-AC-GFP (PS100010)

E. coli Selection: Ampicillin (100 ug/mL)

ORF Nucleotide >RG231795 representing NM_001254752 Sequence: Red=Cloning site Blue=ORF Green=Tags(s)

TTTTGTAATACGACTCACTATAGGGCGGCCGGGAATTCGTCGACTGGATCCGGTACCGAGGAGATCTGCC

GCCGCGATCGCC

ATGGCTGGTAAGCAGGCCGTTTCAGCATCAGGCAAGTGGCTGGATGGTATTCGAAAATGGTATTACAATG
CTGCAGGATTCAATAAACTGGGGTTAATGCGAGATGATACAATATACGAGGATGAAGATGTAAAAGAAGC
CATAAGAAGACTTCCTGAGAACCTTTATAATGACAGGATGTTTCGCATTAAGAGGGCACTGGACCTGAAC
TTGAAGCATCAGATCTTGCCTAAAGAGCAGTGGACCAAATATGAAGAGGTCTTTGCTGTTCCAGCTCTGC
ACTCTGCTTCCTACTTAGATGAAAAGATCAGCCCATTGAGTGTCCCTCCAGATCCCAAGAAGAGCTTCTG
TGAAGCAAACTCTCACCCCTTGAACTGCATTGAAACTAGGCAAAAGGAAAATTTCTACCTTGAACCGTATC

ACGCGTACGCGGCCGCTCGAG - GFP Tag - GTTTAA

Protein Sequence: >RG231795 representing NM_001254752

Red=Cloning site Green=Tags(s)

MAGKQAVSASGKWLDGIRKWYYNAAGFNKLGLMRDDTIYEDEDVKEAIRRLPENLYNDRMFRIKRALDLN LKHQILPKEQWTKYEEVFAVPALHSASYLDEKISPLSVPPDPKKSFCEANSHPLNCIETRQRKISTLNRI

TRTRPLE - GFP Tag - V

Restriction Sites: Sgfl-Mlul



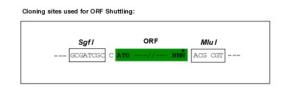
OriGene Technologies, Inc. 9620 Medical Center Drive, Ste 200

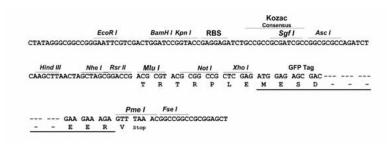
CN: techsupport@origene.cn

Rockville, MD 20850, US Phone: +1-888-267-4436 https://www.origene.com techsupport@origene.com EU: info-de@origene.com

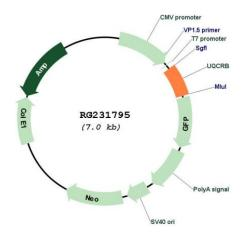


Cloning Scheme:





Plasmid Map:



ACCN: NM_001254752

ORF Size: 420 bp

OTI Disclaimer: The molecular sequence of this clone aligns with the gene accession number as a point of

reference only. However, individual transcript sequences of the same gene can differ through naturally occurring variations (e.g. polymorphisms), each with its own valid existence. This clone is substantially in agreement with the reference, but a complete review of all prevailing

variants is recommended prior to use. More info

UQCRB (NM_001254752) Human Tagged ORF Clone - RG231795

OTI Annotation: This clone was engineered to express the complete ORF with an expression tag. Expression

varies depending on the nature of the gene.

Components: The ORF clone is ion-exchange column purified and shipped in a 2D barcoded Matrix tube

containing 10ug of transfection-ready, dried plasmid DNA (reconstitute with 100 ul of water).

Reconstitution Method: 1. Centrifuge at 5,000xg for 5min.

2. Carefully open the tube and add 100ul of sterile water to dissolve the DNA.

3. Close the tube and incubate for 10 minutes at room temperature.

4. Briefly vortex the tube and then do a quick spin (less than 5000xg) to concentrate the liquid

at the bottom.

5. Store the suspended plasmid at -20°C. The DNA is stable for at least one year from date of

shipping when stored at -20°C.

RefSeq: <u>NM 001254752.2</u>

 RefSeq Size:
 4976 bp

 RefSeq ORF:
 423 bp

 Locus ID:
 7381

 UniProt ID:
 P14927

 Cytogenetics:
 8q22.1

Protein Pathways: Alzheimer's disease, Cardiac muscle contraction, Huntington's disease, Metabolic pathways,

Oxidative phosphorylation, Parkinson's disease

Gene Summary: This gene encodes a subunit of the ubiquinol-cytochrome c oxidoreductase complex, which

consists of one mitochondrial-encoded and 10 nuclear-encoded subunits. The protein encoded by this gene binds ubiquinone and participates in the transfer of electrons when ubiquinone is bound. This protein plays an important role in hypoxia-induced angiogenesis through mitochondrial reactive oxygen species-mediated signaling. Mutations in this gene are associated with mitochondrial complex III deficiency. Alternatively spliced transcript variants have been found for this gene. Related pseudogenes have been identified on chromosomes

1, 5 and X. [provided by RefSeq, Dec 2011]