

Product datasheet for RG231672

ELOC (NM 001204860) Human Tagged ORF Clone

Product data:

Product Type: Expression Plasmids

Product Name: ELOC (NM_001204860) Human Tagged ORF Clone

Tag: **TurboGFP**

Symbol: ELOC

Synonyms: SIII; TCEB1 **Mammalian Cell**

Selection:

Neomycin

Vector: pCMV6-AC-GFP (PS100010)

E. coli Selection: Ampicillin (100 ug/mL)

ORF Nucleotide >RG231672 representing NM_001204860 Red=Cloning site Blue=ORF Green=Tags(s) Sequence:

TTTTGTAATACGACTCACTATAGGGCGGCCGGGAATTCGTCGACTGGATCCGGTACCGAGGAGATCTGCC

GCCGCGATCGCC

CTGATGGCCATGAATTTATTGTAAAAAGGAAACATGCATTAACATCAGGCACGATAAAAAGCCATGTTGAG TGGCCCAGGTCAGTTTGCTGAGAACGAAACCAATGAGGTCAATTTTAGAGAGATACCTTCACATGTGCTA TCGAAAGTATGCATGTATTTTACGTACAAGGTTCGCTACACTAACAGCTCCACCGAGATTCCTGAATTCC

CAATTGCACCTGAAATTGCACTGGAACTGCTGATGGCTGCGAACTTCTTAGATTGT

ACGCGTACGCGGCCGCTCGAG - GFP Tag - GTTTAA

Protein Sequence: >RG231672 representing NM_001204860

Red=Cloning site Green=Tags(s)

MDGEEKTYGGCEGPDAMYVKLISSDGHEFIVKREHALTSGTIKAMLSGPGQFAENETNEVNFREIPSHVL

SKVCMYFTYKVRYTNSSTEIPEFPIAPEIALELLMAANFLDC

TRTRPLE - GFP Tag - V

Restriction Sites: Sgfl-Mlul



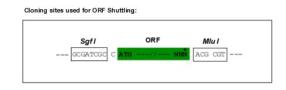
OriGene Technologies, Inc. 9620 Medical Center Drive, Ste 200

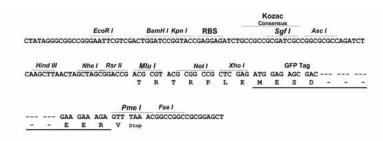
CN: techsupport@origene.cn

Rockville, MD 20850, US Phone: +1-888-267-4436 https://www.origene.com techsupport@origene.com EU: info-de@origene.com

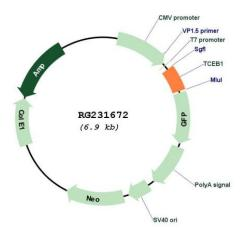


Cloning Scheme:





Plasmid Map:



ACCN: NM_001204860

ORF Size: 336 bp

OTI Disclaimer: The molecular sequence of this clone aligns with the gene accession number as a point of

reference only. However, individual transcript sequences of the same gene can differ through naturally occurring variations (e.g. polymorphisms), each with its own valid existence. This clone is substantially in agreement with the reference, but a complete review of all prevailing

variants is recommended prior to use. More info



ELOC (NM_001204860) Human Tagged ORF Clone - RG231672

OTI Annotation: This clone was engineered to express the complete ORF with an expression tag. Expression

varies depending on the nature of the gene.

Components: The ORF clone is ion-exchange column purified and shipped in a 2D barcoded Matrix tube

containing 10ug of transfection-ready, dried plasmid DNA (reconstitute with 100 ul of water).

Reconstitution Method: 1. Centrifuge at 5,000xg for 5min.

2. Carefully open the tube and add 100ul of sterile water to dissolve the DNA.

3. Close the tube and incubate for 10 minutes at room temperature.

4. Briefly vortex the tube and then do a quick spin (less than 5000xg) to concentrate the liquid

at the bottom.

5. Store the suspended plasmid at -20°C. The DNA is stable for at least one year from date of

shipping when stored at -20°C.

RefSeq: <u>NM 001204860.1</u>, <u>NP 001191789.1</u>

 RefSeq Size:
 2063 bp

 RefSeq ORF:
 339 bp

 Locus ID:
 6921

 UniProt ID:
 Q15369

 Cytogenetics:
 8q21.11

Protein Families: Druggable Genome, Transcription Factors

Protein Pathways: Pathways in cancer, Renal cell carcinoma, Ubiquitin mediated proteolysis

Gene Summary: This gene encodes the protein elongin C, which is a subunit of the transcription factor B (SIII)

complex. The SIII complex is composed of elongins A/A2, B and C. It activates elongation by RNA polymerase II by suppressing transient pausing of the polymerase at many sites within transcription units. Elongin A functions as the transcriptionally active component of the SIII

complex, whereas elongins B and C are regulatory subunits. Elongin A2 is specifically

expressed in the testis, and capable of forming a stable complex with elongins B and C. The von Hippel-Lindau tumor suppressor protein binds to elongins B and C, and thereby inhibits transcription elongation. Multiple alternatively spliced transcript variants encoding two

distinct isoforms have been identified. [provided by RefSeq, Mar 2011]