

# **Product datasheet for RG231612**

# Rockville, MD 20850, US Phone: +1-888-267-4436 https://www.origene.com techsupport@origene.com EU: info-de@origene.com CN: techsupport@origene.cn

**OriGene Technologies, Inc.** 9620 Medical Center Drive, Ste 200

## UBE2G2 (NM 001202489) Human Tagged ORF Clone

**Product data:** 

**Product Type:** Expression Plasmids

**Product Name:** UBE2G2 (NM\_001202489) Human Tagged ORF Clone

Tag: TurboGFP

Symbol: UBE2G2

Synonyms: UBC7

Mammalian Cell Neomycin

Selection:

**Vector:** pCMV6-AC-GFP (PS100010)

E. coli Selection: Ampicillin (100 ug/mL)

ORF Nucleotide >RG231612 representing NM\_001202489
Sequence: Red=Cloning site Blue=ORF Green=Tags(s)

TTTTGTAATACGACTCACTATAGGGCGGCCGGGAATTCGTCGACTGGATCCGGTACCGAGGAGATCTGCC

GCCGCGATCGCC

ATGAGATTTACCTGTGAGATGTTTCATCCCAACATCTACCCTGATGGGAGAGTCTGCATTTCCATCCTCCACGCCCAGGCCGATGACCCCATGGGCTACGAGAGCAGCGCGGAGCGGTGGAGTCCTGTCAGAGTGTGGAGAAGATCCTGCTGTCGGTGGAGACATGCTGGCAGAGCCCAATGACGAAAGTGGAGCTAACGTGGATGCCTCCAAAAATGTGGCGCGCATGACCGGGAGCCAGTCTCTATAAGATTGCCAAGACAGATCGTCCAGAAGTCTCTGG

**GACTG** 

ACGCGTACGCGGCCGCTCGAG - GFP Tag - GTTTAA

Protein Sequence: >RG231612 representing NM\_001202489

Red=Cloning site Green=Tags(s)

MRFTCEMFHPNIYPDGRVCISILHAPGDDPMGYESSAERWSPVQSVEKILLSVVSMLAEPNDESGANVDA

SKMWRDDREQFYKIAKQIVQKSLGL


TRTRPLE - GFP Tag - V

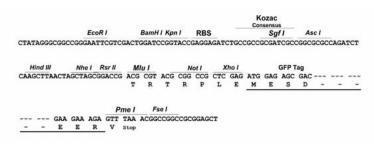
**Restriction Sites:** Sgfl-Mlul



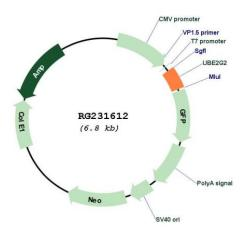


### **Cloning Scheme:**





### Plasmid Map:



**ACCN:** NM\_001202489

ORF Size: 285 bp

**OTI Disclaimer:** The molecular sequence of this clone aligns with the gene accession number as a point of

reference only. However, individual transcript sequences of the same gene can differ through naturally occurring variations (e.g. polymorphisms), each with its own valid existence. This clone is substantially in agreement with the reference, but a complete review of all prevailing

variants is recommended prior to use. More info



### **UBE2G2 (NM\_001202489) Human Tagged ORF Clone - RG231612**

**OTI Annotation:** This clone was engineered to express the complete ORF with an expression tag. Expression

varies depending on the nature of the gene.

**Components:** The ORF clone is ion-exchange column purified and shipped in a 2D barcoded Matrix tube

containing 10ug of transfection-ready, dried plasmid DNA (reconstitute with 100 ul of water).

**Reconstitution Method:** 1. Centrifuge at 5,000xg for 5min.

2. Carefully open the tube and add 100ul of sterile water to dissolve the DNA.

3. Close the tube and incubate for 10 minutes at room temperature.

4. Briefly vortex the tube and then do a quick spin (less than 5000xg) to concentrate the liquid

at the bottom.

5. Store the suspended plasmid at -20°C. The DNA is stable for at least one year from date of

shipping when stored at -20°C.

**RefSeq:** NM 001202489.2

 RefSeq Size:
 3318 bp

 RefSeq ORF:
 288 bp

 Locus ID:
 7327

 UniProt ID:
 P60604

Cytogenetics:

**Protein Families:** Druggable Genome

21q22.3

**Protein Pathways:** Parkinson's disease, Ubiquitin mediated proteolysis

**Gene Summary:** The modification of proteins with ubiquitin is an important cellular mechanism for targeting

abnormal or short-lived proteins for degradation. Ubiquitination involves at least three classes of enzymes: ubiquitin-activating enzymes, or E1s, ubiquitin-conjugating enzymes, or E2s, and ubiquitin-protein ligases, or E3s. This gene encodes a member of the E2 ubiquitin-conjugating enzyme family. The encoded protein shares 100% sequence identity with the mouse counterpart. This gene is ubiquitously expressed, with high expression seen in adult muscle. Three alternatively spliced transcript variants encoding distinct isoforms have been

found for this gene. [provided by RefSeq, Jan 2011]